"GOVERNMENT LIQUOR ACT"

FIFTEENTH ANNUAL REPORT

OF THE

LIQUOR CONTROL BOARD

OF THE PROVINCE OF

BRITISH COLUMBIA


FOR THE PERIOD

APRIL 1ST, 1935, TO MARCH 31ST, 1936



PRINTED BY AUTHORITY OF THE LEGISLATIVE ASSEMBLY.

VICTORIA, B.C.:
Printed by Charles F. Banfield, Printer to the King's Most Excellent Majesty.
1936.



To His Honour E. W. HAMBER,

Lieutenant-Governor of the Province of British Columbia.

MAY IT PLEASE YOUR HONOUR:

SIR,—I have the honour to transmit herewith the Report of the Liquor Control Board for the year ended March 31st, 1936.

G. McG. SLOAN,

Attorney-General.

Attorney-General's Department, Victoria, B.C., 1936.

LIQUOR CONTROL BOARD,

VICTORIA, B.C., August 11th, 1936.

The Honourable Gordon McG. Sloan, K.C., Attorney-General, Parliament Buildings, Victoria, B.C.

SIR,—I have the honour to transmit herewith the Fifteenth Annual Report of the Liquor Control Board for the fiscal year ended March 31st, 1936.

I have the honour to be,

Sir,

Your obedient servant,

W. F. KENNEDY,

Chairman.

REPORT OF THE LIQUOR CONTROL BOARD.

INTRODUCTION.

The Board presents the Fifteenth Annual Report, covering the operations from April 1st, 1935, to March 31st, 1936.

The accounts of the Board, certified to by the Comptroller-General as required by section 116 of the "Government Liquor Act," and the statistical data as required by section 111 are shown in the Appendices as follows:—

APPENDIX A .- ACCOUNTS.

Balance-sheet	Statement of Accounts for the periods April 1st,
Trading Account	1935, to September 30th, 1935, and October
Profit and Loss Account	1st, 1935, to March 31st, 1936.

APPENDIX B.—LAW ENFORCEMENT.

Statement of Prosecutions, April 1st, 1935, to March 31st, 1936.

APPENDIX C .- ADMINISTRATION.

Regulations and Amendments thereto.

Amendments and Additions to Price-lists.

Statement of Premises owned, leased, and rented.

Statement of Prescriptions for Liquor issued by Physicians.

Statement of Permits issued from April 1st, 1935, to March 31st, 1936.

Chart illustrating by Electoral Districts the Sale of Liquor and the Admini

Chart illustrating by Electoral Districts the Sale of Liquor and the Administration of the "Government Liquor Act."

GOVERNMENT LIQUOR STORES.

On July 20th, 1935, a Government Liquor Store was established for the sale of liquor at Field.

Arrangements were made to occupy new premises at Princeton and Penticton on December 1st, 1935, and March 1st, 1936, respectively. On September 25th, 1935, the Government Liquor Store at 820-822 Howe Street, Vancouver, was closed for the sale of liquor, and new premises situate at 822-826 Hornby Street, Vancouver, were opened instead.

A number of adjustments in rentals paid for Government Liquor Stores were made during the period, the saving to the Board in connection therewith amounting to \$3,960 per annum.

STAFF.

The Board takes pleasure in acknowledging the co-operation and loyalty of the various members of the staff throughout the Province. The number of employees of the permanent staff of the liquor Control Board as at March 31st, 1936, was 298.

STOCKS.

The value of the stocks of liquor on hand at March 31st, 1936, amounted to \$817,776.51, being an increase of \$131,568.28 over the inventory figure at the end of the fiscal year immediately preceding.

SALES.

The total sales of \$11,169,436.86 show an increase over the previous period of \$973,501.99. During the fiscal period under review, Customs duty on imported spirits was reduced, and these reductions necessitated adjustments to the price-list on May 1st, 1935, and the benefit of the decrease in price was passed on to the general public.

The increase in sales, therefore, must be taken as an indication of the general improvement in conditions throughout the Province.

For comparative purposes classification of sales is given hereunder for the fiscal years ended March 31st, 1935, and 1936:—

COMPARATIVE CLASSIFICATION OF SALES.

Wines and Spirits—		
Spirits: Rye Whisky, Bourbon Whisky,		
Scotch Whisky, Irish Whisky, Brandy,	Year 1935-36.	Year 1934-35.
Gin, Rum, Alcohol	\$5,517,651.48	\$4,812,106.60
Liqueurs, Cocktails, Vermouth, Bitters	97,195.50	90,907.65
	\$5,614,846.98	\$4,903,014.25
Port, Sherry, and Still Burgundy	\$113,670.85	\$115,119.20
Champagnes and Sparkling Wines	31,035.30	37,803.52
Clarets and Sauternes	14,056.10	15,292.65
	\$158,762.25	\$168,215.37
British Empire Wines—		
British Columbia	\$431,334.60	\$433,166.00
Australian	140,137.10	110,164.00
Ontario	15,820.65	11,367.10
South Africa	34,742.38	46,474.60
	\$622,034.73	\$601,171.70
Oriental Liquors	\$167,860.10	\$209,662.10
Malt Liquors—	nd sala	hma sin
British Columbia Beer, Ale, and Stout—		no 9 da
To Licensees	\$2,908.479.30	\$2,687,124.70
To Permit-holders	1,612,270.65	1,539,029.55
Eastern Canadian Beer and Ale	4,968.95	6,745.95
Great Britain and Ireland Ale and Stout	80,213.90	80,971.25
	\$4,605,932.80	\$4,313,871.45
Totals	\$11,169,436.86	\$10,195,934.87

Price-list No. 1, Issue No. 3, was rescinded as of April 30th, 1935, and on May 1st, 1935, Issue No. 4 became effective.

DUTY, EXCISE, AND SALES TAX.

The duty, excise, and sales tax paid direct to the Federal Government for the period under review amounted to \$1,696,614.30, the details of which are as follows:—

Duty	\$1,043,482.89
Excise	376,889.02
Sales tax	276,242.39
Total	\$1 696 614 30

The figures quoted do not represent the duty, etc., on merchandise sold during the period under review, but only that paid by the Board on goods that were cleared through Customs and Excise Departments.

The above total does not include taxes paid by brewers in connection with beer manufactured in Canada, and also liquor purchased by the Board duty paid.

INSURANCE.

FIRE.

No loss by fire was suffered by the Board during the period under review.

BURGLARIES AND HOLD-UPS.

Burglaries and attempted burglaries occurred at the following Government Liquor Stores during the period under review:—

Date. 1935.	Store.	Value, including Cash, Goods stolen, and Equipment damaged.		
April 14.	Port Alberni (attempted)	Nil		
April 25.	216 Carrall St., Vancouver (attempted)	Nil		
May 5.	Terrace	\$178.15		
June 9.	Terrace	81.44		
Sept. 19.	Hope	34.93		
Oct. 4.	New Denver	28.53		
Nov. 3.	Penticton	16.12		
Nov. 24.	Quesnel	107.15		
1936.				
Mar. 18.	Yahk	59.64		
1935. Hold-up.				
Aug. 27.	820 Howe St., Vancouver	272.00		

On August 27th, 1935, a "hold-up" occurred in the all-night store, 820 Howe Street, Vancouver, resulting in a loss of \$272.

All losses which occurred in the above-mentioned burglaries and "hold-up" were paid in full, in accordance with the terms of the insurance carried by the Board.

PERMITS.

A detailed statement showing the sale of each variety of permit is shown in Appendix C. Pursuant to the provisions of section 115 of the "Government Liquor Act," the revenue derived from the sale of permits was transmitted to the Honourable the Minister of Finance, to be accounted for as part of the general revenue of the Province, and amounted to \$45,924.50, an increase of \$6,623.75 over the previous period.

LICENCES.

SUMMARY.

The following summary indicates the number of licences issued and licences transferred during the period under review:—

LICENCES ISSUED.

	In respect of Year 1935.	In respect of Year 1936.	Total
Beer licences	14	344	358
Club licences	7	64	71
Veterans' club licences		31	31
Distillers' licences		3	3
Brewers' licences		10	10
Totals	21	452	473

LICENCES TRANSFERRED.

	In respect of Year 1935.	In respect of Year 1936.	Total.
Beer licences	30	6	36
lub licences (premises)	2	1	3
Veterans' club licences (premises)	1		1
Totals	33	7	40

DISTILLERS' LICENCES.

(Subsection (1), Section 63B.)

DISTILLERS' LICENCES ISSUED IN RESPECT OF THE YEAR 1936.

Name of Firm.	Place of Business.
British Columbia Distillery Co., Ltd.	New Westminster.
Growers Wine Co., Ltd.	Lake Hill, Saanich.
United Distillers, Ltd.	Vancouver.

BREWERS' LICENCES.

(Subsection (2), Section 63B.)

Brewers' Licences issued in respect of the Year 1936.

Name of Firm.	Place of Business.
Fernie Brewing Co., Ltd.	Fernie.
Kootenay Breweries, Ltd.	Nelson.
Kootenay Breweries, Ltd.	Trail.
Capilano Brewing Co., Ltd.	Vancouver.
Cranbrook Brewing Co., Ltd.	Cranbrook.
Victoria-Phoenix Brewing Co. (1920), Ltd.	Victoria.
Vancouver Breweries, Ltd.	Vancouver.
Westminster Brewery, Ltd.	_New Westminster.
Princeton Brewing Co., Ltd.	Princeton.
Thomas Taylor and Margaret Cressman, executors of	
estate of Thomas Downs, deceased	Revelstoke.

LICENCES SUSPENDED OR CANCELLED.

The number of licences suspended or cancelled during the period under review was as follows:—

	Suspended.	cancelled.
Beer licences	7	
Club licences		3
Veterans' club licences	. 2	

PLEBISCITES.

Pursuant to the provisions of the "Liquor-control Plebiscites Act" (chapter 147 of the "Revised Statutes of British Columbia, 1924"), plebiscites were conducted in the undermentioned electoral districts in respect of the sale of beer by the glass or bottle under section 27 of the "Government Liquor Act," with the following results:—

	Electoral District.	Polling Division.	RESULT.		Date of Publication in B.C. Gazette of
Date of Poll.			Affirma- tive.	Negative.	Proclamation making Sec. 27 of the "Government Liquor Act" apply.
1935.					
May 1	Delta	Langley Prairie	224	165	May 30, 1935
May 4	Peace River	Rolla	83	44	June 6, 1935
May 10	North Vancouver	North Vancouver City	1,048	976	Nil
May 15	Kaslo-Slocan	Beaton	27	7	June 27, 1935
Sept. 5	South Okanagan	South Kelowna	80	90	Nil
Dec. 20	Nelson-Creston	Creston	329	132	Feb. 6, 1936

PROHIBITIONS.

Appendix B, Law Enforcement, shows in detail all prosecutions reported to the Board under section 121 for infractions of the "Government Liquor Act." The total number of prosecutions for all offences is 2,589, being an increase of 391 over the previous period; 729 persons were sent to gaol, being a decrease of 466 under the previous period.

Thirty-seven individual liquor permits were cancelled during the period under section 18 of the "Government Liquor Act."

TAXATION PROVISIONS.

The sum of \$127.76 was collected during the period as tax on liquor not purchased at a Government Liquor Store, in accordance with the provisions of section 64 of the "Government Liquor Act."

INTERDICTION.

Interdiction orders made pursuant to the provisions of section 66 of the "Government Liquor Act" numbered 154, being an increase of six over the previous year.

One hundred and thirty-three orders of revocation of orders of interdiction were made by interdiction officials pursuant to the provisions of section 68 of the "Government Liquor Act," this number being an increase of thirty-two over the previous year.

PENALTIES AND PROCEDURE.

Destruction of liquor forfeited to the Crown and held by the Liquor Control Board was authorized by the following Orders in Council:—

Order in Council.	. Approved.
No. 991	Aug. 2, 1935.
No. 1279	Oct. 25, 1935.
No. 1403	Nov. 26, 1935.
No. 251	Mar. 10, 1936.

INSPECTION DEPARTMENT.

During the fiscal year under review, inspections were carried out by the Board's officers, and reports received as follows:—

Premises covered by beer licences	2,689
Premises covered by club licences	125
Premises covered by veterans' club licences	64
Enforcement, "Government Liquor Act"	1,181
Breweries	11
Distilleries	2
Sundries	46

The co-operation with the Provincial, Municipal, and Royal Canadian Mounted Police has been satisfactory.

ACCOUNTING.

Appendix A contains the financial statements for the six-monthly periods ended September 30th, 1935, and March 31st, 1936, as required by the Statute. However, for convenience, a consolidation of the Trading and Profit and Loss Accounts for the fiscal year 1935–36 has been compiled, as follows:—

	\$11,169,436.86 18,511.44 817,776.51	\$12,005,724.81	\$2,965,489.47	121,905.11	\$3,087,522.34
	\$8,260,897.56 2,908,539.30		\$13,852.00 92,519.00 7,153.80	930.00	
TRADING ACCOUNT, APRIL 18T, 1935, TO MARCH 31ST, 1936.	By Sales— To permit-holders——— To beer licensees————— Other income Stock on hand as per inventory——		PROFIT AND LOSS ACCOUNT, APRIL 1ST, 1935, TO MARCH 31ST, 1936. \$66,895.54 By Balance from Trading Account \$,035.45 Club licences 1,687.78 Beer licences Brewers' licences Brewers' licences R71,618.77 Distillars' licences	Licence transfer feesTax under section 64	
UNT, APRIL 1ST	\$686,208.23 7,641,614.18 712,412,93 2,965,489.47	\$12,005,724.81	\$66,895.54 \$,035.45 1,687.78 \$71,618.77	3,015,903.57	\$3,087,522.34
TRADING ACCO	To Stock on hand, March 31st, 1935 Merchandise purchased Operating costs Warehouses Government Liquor Stores Head Office Balance transferred to Profit and Loss Account		To Law enforcement Maintenance of prisoners Beer plebiscites	Net profit for one year ended March 31st, 1936	

DISTRIBUTION OF PROFITS.

The distribution of the year's profits was as follows:—

	N 1 D G1	RESERVE.		Consolidated
Period.	Net Profits.	Amount.	O.C. No.	Revenue.
April 1 to September 30, 1935	\$1,250,241.06 1,765,662.51	\$10.00 10.00	1455/35 654/36	\$1,250,231.06 1,765,652.51
Totals	\$3,015.903.57	\$20.00	-	\$3,015,883.57

APPENDIX A.

BALANCE-SHEET AS AT

ASSETS.

CASH:		
In bank	\$3,116.54	
In transit to Provincial Treasury	226,328.70	
In Provincial Treasury		
		\$1,558,149.48
ACCOUNTS RECEIVABLE		2,035.85
ADVANCES TO WAREHOUSE MANAGERS, AUDITORS, AND VENDORS, ETC		102,930.00
STOCK ON HAND AS PER INVENTORY		762,511.85
REAL ESTATE (LAND)		31,365.00
BUILDINGS (LESS DEPRECIATION)		69,668.20
EQUIPMENT (LESS DEPRECIATION)		7,680.11
FURNITURE AND FIXTURES (LESS DEPRECIATION)		10,056.97
DEFERRED CHARGES:		
Insurance	\$20,658.94	
Guarantee bonds	1,307.41	
		21,966.35
		\$2,566,363.81

W. F. KENNEDY,

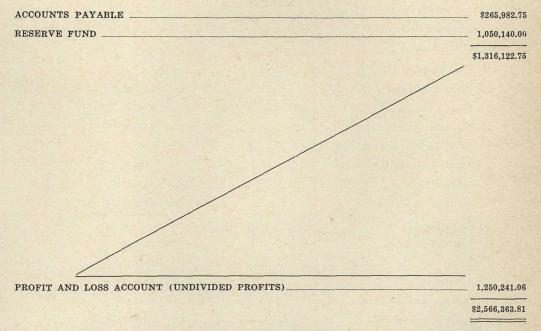
Chairman.

D. R. MACFARLANE,

Chief Accountant.

SEPTEMBER 30TH, 1935.

LIABILITIES.



I certify that the accounts of the Liquor Control Board for the six months ended September 30th, 1935, have been examined under my direction, and that in my opinion the above Balance-sheet is properly drawn up, so as to exhibit a true and accurate statement of the affairs of the Board, according to the best of my information and the explanations given to me and as shown by the books of the Board.

J. A. CRAIG, C.A.,

Comptroller-General, Province of British Columbia.

· Victoria, B.C., January 6th, 1936.

TRADING ACCOUNT FOR THE PERIOD

STOCK ON HAND, MARCH 31st, 1935			\$686,208.2
MERCHANDISING PURCHASED			3,868,584.6
OPERATING COSTS:			
WAREHOUSES:			
Salaries and wages	\$56,355.59		
Rents	8,605.00		
Insurance	2,499.85		
Telegraph and telephone	494.23		
Light, water, and fuel	933.58		
Depreciation	5,432.17		
Sundries	4,360.38		
VENDORS:		\$78,680.80	
Salaries and wages	\$151,391.14		
Rents			
Insurance	4,343.32		
Telegraph and telephone	2,010.10		
Light, water, and fuel	3,423.29		
Depreciation	5,789.29		
Sundries	8,522.89		
		208,866.60	287,547.
HEAD OFFICE EXPENSES:			201,0111
Administrative salaries		\$36,169.63	
Travelling expenses		2,183.57	
Rents		2,190.00	
Telegraph and telephone		1,121.23	
Light water, and fuel		100.00	
Printing and stationery		8,130.21	
Postage and express		4,086.48	
Bank charges		190.36	
Guarantee bonds		385.91	
Employees' group insurance		4,044.43	
Depreciation		250.85	
Sundries		1,716.85	
BALANCE CARRIED TO PROFIT AND LOSS ACCOU	NT -		60,569.5

\$6,188,188.09

APRIL 1st TO SEPTEMBER 30th, 1935.

BY SALES TO PERMIT-HO	DLDERS	\$3,747,151.40	
" SALES TO BEER LICEI	NSEES	1,669,259.40	16 · · ·
" OTHER INCOME:		\$8	5,416,410.80
Interest	1 2 1 2 2 2 2 2 2 2 2 2 2 2 2 2 2 2 2 2	\$828.61	
Rents		7,056.57	
Miscellaneous		1,380.26	
" STOCK ON HAND AS P	PER INVENTORY		9,265.44 762,511.85

PROFIT AND LOSS ACCOUNT FOR THE

то	LAW ENFORCEMENT AND SECRET SERVICE SALARIES AND EXPENSES	\$34,201.05	
,,	MAINTENANCE OF PRISONERS	1,844.95	
,,	PLEBISCITES	1,562.23	
,,	NET PROFIT FOR SIX MONTHS ENDED SEPTEMBER 30TH, 1935		\$37,608.23 1,250,241.06
		1	\$1,287,849.29

APPROPRIATION

TO RESERVE FUND \$10.00

,, CONSOLIDATED REVENUE 1,387,063.15
,, BALANCE CARRIED TO BALANCE-SHEET 1,250,241.06

\$2,637,314.21

\$2,637,314.21

PERIOD APRIL 1ST TO SEPTEMBER 30TH, 1935.

BY BALANCE FROM TRADING ACCOUNT		\$1,285,278.31
" CLUB LICENCES	\$700.00	
" BEER LICENCES	1,380.00	
" LICENCE TRANSFER FEES	460.00	
" TAX REALIZED UNDER SECTION 64, "GOVERNMENT LIQUOR ACT"	30.98	2,570.98
		\$1,287,849.29
ACCOUNT.		
BY BALANCE BROUGHT FORWARD		\$1,387,073.15
" NET PROFIT FOR SIX MONTHS ENDED SEPTEMBER 30TH, 1935		1,250,241.06

BALANCE-SHEET AS AT

ASSETS.

CASH:		
In bank	\$9,670.16	
In transit to Provincial Treasury	117,762.65	
In Provincial Treasury		
		\$1,956,604.18
ACCOUNTS RECEIVABLE		1,433.80
ADVANCES TO WAREHOUSE MANAGERS, AUDITORS, AND VENDORS, ETC.		103,655.00
STOCK ON HAND AS PER INVENTORY		817,776.51
REAL ESTATE (LAND)		31,365.00
BUILDINGS (LESS DEPRECIATION)	No. 10 To 10	62,990.33
EQUIPMENT (LESS DEPRECIATION)		7,602.26
FURNITURE AND FIXTURES (LESS DEPRECIATION)		7,744.51
DEFERRED CHARGES:		
Insurance	\$18,285.05	
Guarantee bonds	899.30	
		19,184.35
		\$3,008,355.94

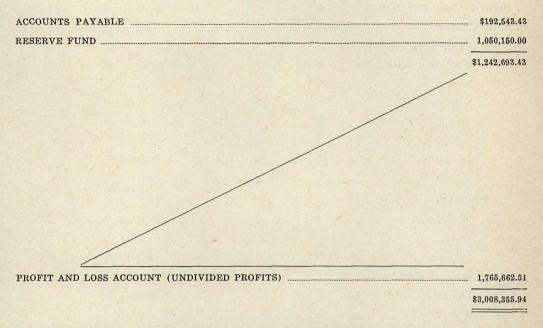
W. F. KENNEDY,
Chairman.

D. R. MACFARLANE,

Chief Accountant.

MARCH 31st, 1936.

LIABILITIES.



I certify that the accounts of the Liquor Control Board for the six months ended March 31st, 1936, have been examined under my direction, and that in my opinion the above Balance-sheet is properly drawn up, so as to exhibit a true and correct statement of the affairs of the Board, according to the best of my information and the explanations given to me and as shown by the books of the Board.

J. A. CRAIG, C.A.,

Comptroller-General, Province of British Columbia.

Victoria, B.C., June 22nd, 1936.

TRADING ACCOUNT FOR THE PERIOD

			\$762,511.8
MERCHANDISE PURCHASED			3,773,029.5
OPERATING COSTS:			
WAREHOUSES:			
Salaries and wages	\$56,806.98		
Rents	8,605.00		
Insurance	3,132.17		
Telegraph and telephone	494.32		
Light, water, and fuel	1,394.30		
Depreciation	5,504.42		
Sundries		\$81 010 90	
VENDORS:		\$81,919.29	
Salaries and wages	\$160,442.34		
Rents	31,571.57		
Insurance	4,321.21		
Telegraph and telephone	2,044.25		
Light, water, and fuel	8,888.41		
Depreciation	5,667.12		
Sundries		990 094 19	
		220,924.12	302,843.4
HEAD OFFICE EXPENSES:			
Administrative salaries		\$35,251.27	
Travelling expenses		2,400.59	
Rents	-	2,190.00	
Telegraph and telephone		1,076.72	
Light, water, and fuel		100.00	
Printing and stationery			
Postage and express		4,431.23	
Bank charges		265.69	
Guarantee bonds		392.22	
Employees' group insurance		4,329.23	
Depreciation		154.00	
Sundries		694.43	61,452.6

OCTOBER	1ST.	1935	TO	MARCH	31sT	1936
OCIODIII	1010	7000	10	TITTTTOTT	OTDI.	1000

вч	SALES TO PERMIT-HOLDERS	\$4,513,746.16	
,,	SALES TO BEER LICENSEES		
,,	OTHER INCOME:		\$5,753,026.06
	Interest	\$860.84	
	Rents	7,056.57	
	Miscellaneous	1,328.59	0.040.03
,,	STOCK ON HAND AS PER INVENTORY		9,246.00 817,776.51

\$6,580,048.57

PROFIT AND LOSS ACCOUNT FOR THE

 TO LAW ENFORCEMENT AND SECRET SERVICE SALARIES AND EXPENSES
 \$32,694.49

 "MAINTENANCE OF PRISONERS
 1,190.50

 "PLEBISCITES
 —
 \$34,010.54

 "NET PROFIT FOR SIX MONTHS ENDED MARCH 31st, 1936
 1,765,662.51

\$1,799,673.05

APPROPRIATION

TO RESERVE FUND \$10.00

" CONSOLIDATED REVENUE 1,250,231.06

" BALANCE CARRIED TO BALANCE-SHEET \$1,765,662.51

\$3,015,903.57

PERIOD OCTOBER 1st, 1935, TO MARCH 31st, 1936.

BY BALANCE FROM TRADING ACCOUNT		\$1,680,211.16
" CLUB LICENCES	\$13,152.00	
" BEER LICENCES	91,139.00	
" BREWERS' LICENCES	7,153.80	
" DISTILLERS' LICENCES	7,450.31	
" LICENCE TRANSFER FEES	470.00	
" TAX REALIZED UNDER SECTION 64, "GOVERNMENT LIQUOR ACT"	96.78	119,461.89
		\$1,799,673.05
ACCOUNT.		

\$3,015,903.57

APPENDIX B.

SUMMARY OF PROSECUTIONS UNDER THE "GOVERNMENT LIQUOR ACT."

					D)ISPOSI	TION.		
Description of Offence.	No. of Cases.	Sentence suspended.	Dismissed.	Gaol.	Fined.	Bail estreated.	Fines collected.	Bail estreated.	Total.
Section 12.									
Improper use of permit (allowing another person to use same)	1		<u> </u>		1		\$50.00		\$50.00
Section 26A.									
Infraction of Regulation No. 37 (veterans' club licences)	1				1		50.00		50.00
Section 27.									
Infracton of Regulation No. 28 (beer licences)	6		1		5		250.00		250,00
Section 28.									
Selling or offering liquor for sale	179	62	19	57	41		12,400.00		12,400.00
Section 35.									
Possession of unsealed liquor	43	7		13	22	1	1,425.00	\$50.00	1,475.00
Section 37.									
Consuming liquor in a public place	56	26	3	2	25		1,175.00	~ 	1,175.00
Section 38.		V							
Drunk in a public place	2,104	1,120	27	620	278	59	7,125.00	1,265.00	8,390.00
Section 40.	29	12	4	11	2		000.00		000.00
Supplying liquor to a minor	29	12	4	11	2	7	600.00		600.00
Disqualified persons (Indian Act) unlaw-		32/3							
fully upon premises of a Government Liquor Store	6	3		3					
Section 43.									
Supplying liquor to an interdicted person.	9	2	3	2	2		350.00		350.00
Section 44.									
Interdicted person making application for permit									
Interdicted person upon licensed premises	2			2					
Section 46.									10 176
Improper use of permit	4	1	1	1	1		50.00		50.00
Section 47.									
Permitting drunkenness Giving liquor to a person under the in- fluence of liquor	2		1		1		50.00		50.00
		1			in ed		2 5 5		

APPENDIX B-Continued.

SUMMARY OF PROSECUTIONS UNDER THE "GOVERNMENT LIQUOR ACT"—Continued.

					D	ISPOSIT	rion.		
Description of Offence.	No. of Cases.	Sentence suspended.	Dismissed.	Gaol.	Fined.	Bail estreated.	Fines collected.	Bail estreated.	Total.
Section 48.									
Keeping or consuming liquor in any part of an inn other than a private guest-room	15		2		4	9	\$250.00	\$800.00	\$1,050.00
Keeping or having liquor on premises of									
person engaged in selling non-intoxicating beverages	19	2			3	14	175.00	700.00	875.00
Section 50A.									
Keeping of liquor in a restaurant	52	22	12		18		1,275.00		1,275.00
Section 52.									
Unlawfully acting as agent	1		1						
Section 53.									
Selling or dealing in beer or near-beer	52	31	3	15	3		1,000.00	Ť <u></u>	1,000.00
Section 66.			N. V.						
Liquor in possession of interdicted person.	3			1	2		100.00		100.00
Section 78A.									
Application to padlock premises	3		3						1
Section 81.									
Interdicted person refusing information as to source of supply	2		2						
Totals	2,589	1,288	80	729	409	83	\$26,325.00	\$2,815.00	\$29,140.00

Prosecutions, compiled from Monthly Reports received from Police (Section 121).

Section 12.—Allowing Another Person to use Permit.

					D	ISPOSI	rion.		
Electoral District.	No. of Cases.	Sentence suspended.	Dismissed.	Gaol.	Fined.	Bail estreated.	Fines collected.	Bail estreated.	Total.
North Vancouver: City of North Vancouver.	1				1	-	\$50.00		\$50.00
Section 26A.—Infraction	of Re	egulati	on N	o. 37	(Ve	etera	ns' Club L	icences).	
Cowichan-Newcastle: City of Ladysmith	1				1		\$50.00		\$50.00
Section 27.—Infra	ction	of Reg	ulati	on N	o. 28	(Be	er Licence	s).	
Cranbrook: Balance of district Dewdney:	1		1						
Municipality of Kent	1				1		\$50.00	-	\$50.0
Esquimalt: Balance of district	1				1		50.00		50.0
'ernie: Balance of district	1				1		50.00	- 27	50.0
ort George: Balance of district	1				1		50.00		50.0
	1				1		50.00		50.0
Balance of district	5-0.5	The state of the s			1				

Section 28.—Selling or offering Liquor for Sale; giving Liquor for Consideration; exposing or keeping Liquor for Sale.

					70000			
Burnaby:								
City of Port Moody	1			1				
Municipality of Burnaby	1			1				
Municipality of Fraser Mills	1		1					
Cariboo	1		1					
Chilliwack:			199	123				
City of Chilliwack	2	2						
Municipality of Chilliwack	2	2	/					
Balance of district	1	1						
Comox:		200						
Balance of district	1				1		\$300.00	 \$300.00
Cowichan-Newcastle:								
City of Ladysmith	1		1					
Cranbrook:								
City of Cranbrook	1				1		300.00	 300.00
Delta:								
Municipality of Richmond	1				1		300.00	 300.00
Dewdney:								
Municipality of Maple Ridge	1				1		400.00	 400.00
Municipality of Kent	1			1		/		
Esquimalt:		5 135						
Balance of district	1			1				
Fernie:	Post				1		152	
Balance of district	6		2		4		1,200.00	 1,200.00
	A SECOND				10200	1		The state of the state of

Prosecutions, compiled from Monthly Reports received from Police—Continued.

Section 28.—Selling or offering Liquor for Sale; giving Liquor for Consideration; exposing or keeping Liquor for Sale—Continued.

					D	ISPOSI	rion.		
Electoral District.	No. of Cases.	Sentence suspended.	Dismissed.	Gaol.	Fined.	Bail estreated.	Fines collected.	Bail estreated.	Total.
Fort George:								A STATE OF THE STA	
City of Prince George	1	1				-		-	
Islands	1			1			A		
Kamloops:									
City of Kamloops	7	1	1	3	2		\$600.00		\$600.00
Balance of district	2	1		1					
Lillooet	3	1		1	1		300.00		300.00
Mackenzie	3		2	1	-			54	
Nelson:							S. Spinson		
City of Nelson	5				5		1,500.00		1,500.00
Balance of district	1				1		300.00		300.00
North Vancouver:								15	- 2 4 1
City of North Vancouver	1	-		1			Terrest and		
Prince Rupert:	1	1-4	7 - FIR		SEPTE				
City of Prince Rupert	4		2	2					7
Balance of district	1	- 24			1		300.00		300.00
Rossland-Trail:									
City of Trail	8				8		2,400.00		2,400.00
Saanich:						7779		The same of	
Municipality of Saanich	4		1	2	1		300.00		300.00
South Okanagan:									
City of Kelowna	1	1			1		300.00		300.00
Vancouver	110	53	8	38	11		3,300.00		3,300.00
Victoria:				1512				Value Charles	
City of Victoria	5			3	2		600.00		600.00
Totals	179	62	19	57	41	1	\$12,400.00		\$12,400.00
- COMMINICATION OF THE PROPERTY OF THE PROPERT	113	04	13	0.	71	202	Ψ12,400.00	William Styles	412,100.00

Section 35.—Possession of Unsealed Liquor.

Burnaby:									
Municipality of Burnaby	1			1					
Municipality of Coquitlam	3	1		2			/		***************************************
Chilliwack:		A.V.O		2					
City of Chilliwack	1	1							
Balance of district	2	1			1		\$50.00	3	\$50.00
Delta:	127				8,7,4				
Municipality of Surrey	3				3		150.00		150.00
Municipality of Richmond	2	-		1	1		50.00		50.00
Dewdney:			P. S.						
Municipality of Kent	1			1					
Balance of district	2				2		100.00		100.00
Fernie:			(THE STATE OF					
Balance of district	7			3	4		350.00		350.00
Grand Forks-Greenwood:		2							
Balance of district	1				1		50.00		50.00
Kamloops:			000					72 : 10	
City of Kamloops	1	1							
Kaslo-Slocan:									
Balance of district	1			1			A		
Lillooet	1				1	1	50.00		50.00
Mackenzie	1				1		50.00		50.00
New Westminster	1					1		\$50.00	50.00
Peace River	2			2					
					77.16		TO SELECTION OF		
		-	-	_	-	A STATE OF	The second second second		-

PROSECUTIONS, COMPILED FROM MONTHLY REPORTS RECEIVED FROM POLICE—Continued.

Section 35.—Possession of Unsealed Liquor—Continued.

CARSO DEGLES	Possession of Unsealed Liquor—Continued.											
					E)ISPOSI	rion.					
Electoral District.	No. of Cases.	Sentence suspended.	Dismissed.	Gaol.	Fined.	Bail estreated.	Fines collected.	Bail estreated.	Total.			
Prince Rupert:									-44-7			
City of Prince Rupert	1			1								
Balance of district	2	X			2		\$275.00		\$275.0			
Rossland-Trail: Balance of district	5			1	4		200.00		200.0			
Similkameen:							200.00		200.0			
Balance of district	1				1		50.00		50.0			
Vancouver	4	3			1		50.00	3	50.0			
Totals	43	7		13	22	1	\$1,425.00	\$50.00	\$1,475.0			
man to the same of the					1	1						
Section 37.—	-Cons	uming	Liqu	ior in	a P	ublic	Place.					
Comox:												
Balance of district	5				5		\$250.00		\$250.0			
Cowichan-Newcastle:												
Balance of district	1				1		50.00		50.0			
Cranbrook: City of Cranbrook	3	2		1								
Balance of district	1				1		50.00		50.0			
Dewdney:						35						
Balance of district	1			1								
Esquimalt:					4		200.00		200.0			
Balance of district	4	-			4		200.00	-	200.0			
City of Prince George	1		1									
Grand Forks-Greenwood:	1											
City of Grand ForksKamloops:	1				1		50.00		50.0			
City of Kamloops	1	1	51.22			24						
Lillooet	1				1		50.00		50.0			
North Vancouver:									1770			
Municipality of West Vancouver Rossland-Trail:	2				2		100.00		100.0			
City of Rossland	5				5		225.00	1 m	225.0			
Balance of district	3	1			2		100.00		100.0			
Saanich:								magina .	80			
Municipality of Saanich	1	2			2		50.00		50.0			
Skeena South Okanagan:	1		1									
City of Kelowna	2	1			1		50.00	C Los Sales	50.0			
Vancouver	20	19	1						and the second			
Totals	56	26	3	2	25		\$1,175.00		\$1,175.0			
		100	400						*Nieven			
Sectio	n 38.	-Drun	k in	a Pul	blic I	Place.		description (percent	Sing wanter-			
Alberni-Nanaimo:									18 8			
City of Port Alberni	7	1		2	4		\$100.00		\$100.0			
City of Nanaimo	4	1			3		75.00		75.0			
Balance of district	1	-			1		25.00		25.0			
Atlin	4			1	3		75.00		75.0			
	THE RESERVE AND ADDRESS OF THE PARTY NAMED IN		1000									
Burnaby:	1				1		100.00		100.0			
City of Port Coquitlam	4 15			3	4 9	1	100.00 225.00	\$25.00	100.0 250.0			

APPENDIX B-Continued.

PROSECUTIONS, COMPILED FROM MONTHLY REPORTS RECEIVED FROM POLICE—Continued. Section 38.—Drunk in a Public Place—Continued.

					D	ISPOSI	rion.		
Electoral District.	No. of Cases.	Sentence suspended.	Dismissed.	Gaol.	Fined.	Bail estreated.	Fines collected.	Bail estreated.	Total.
Cariboo	15		1	9	5		\$125.00		\$125.00
Chilliwack:									
City of Chilliwack	23	12		8	3		75.00		75.00
Municipality of Chilliwhack Municipality of Sumas	1			1					
Balance of district	4			4					
Columbia	7		1	2	4		100.00		100.00
Comox:			Jones .				07.00		07.00
City of Courtenay	2 5	1		2	1 3		25.00 100.00		25.00 100.00
Balance of district	9	16.73		4			100.00		100.00
City of Duncan	5			1	4		100.00		100.00
City of Ladysmith	2	100			2		50.00		50.00
Municipality of North Cowichan	3			2	1		25.00		25.00
Balance of district	1				1		25.00		25.00
City of Cranbrook.	42	3		24	15		375.00		375.00
Balance of district	17		1	4	13		325.00		325.00
Delta:									
Municipality of Surrey	4	1			3		75.00		75.00
Municipality of Richmond Municipality of Langley	3	1 2			1 1	1	25.00 25.00	\$25.00	50.00 25.00
Municipality of Delta	4	4			3	1	75.00	50.00	125.00
Dewdney:							and the Marian		120100
Municipality of Pitt Meadows	1	1							
Balance of district	4			1	3		75.00		75.00
Esquimalt:				_			05.00		07.00
Municipality of EsquimaltFernie:	8			7	1		25.00		25.00
City of Fernie	11		3	5	3		75.00		75.00
Balance of district	2				2		100.00		100.00
Fort George:									
City of Prince George	10	1			9		225.00		225.00
Balance of district Grand Forks-Greenwood:	1	1							
City of Grand Forks	7			2	5		125.00		125.00
City of Greenwood	6			5	1		25.00		25.00
Balance of district	1				1		25.00		25.00
Islands	5			2	3		75.00		75.00
Kamloops: City of Kamloops	3	1			2		50.00		50.00
Balance of district	2		-	1	1		25.00		25.00
Kaslo-Slocan:									
Balance of district	1			1			100.00		400.00
Mackenzie	13 12	3		6 5	7		100.00 175.00		100.00 175.00
Nelson-Creston:	12			0			110.00		110.00
City of Nelson	31	-		5	26		650.00		650.00
Balance of district	13		1	5	7		200.00	-	200.00
New Westminster	58	7	2	16	12	21	300.00	550.00	850.00
North Okanagan:	E0.	04	1	10	10	0	011 00	FFOO	910.00
City of Vernon Balance of district	50	24	1	13	10 2	2	255.00 100.00	55.00	310.00 100.00
North Vancouver:				2			100.00	E E PER	100.00
City of North Vancouver	4	1		3					
Municipality of North Vancouver	1				1		25.00		25.00
Peace River	3				3		75.00		75.00

PROSECUTIONS, COMPILED FROM MONTHLY REPORTS RECEIVED FROM POLICE—Continued.

Section 38.—Drunk in a Public Place—Continued.

	DISPOSITION.										
Electoral District.	No. of Cases.	Sentence suspended.	Dismissed.	Gaol.	Fined.	Bail estreated.	Fines collected.	Bail estreated.	Total.		
Prince Rupert:											
City of Prince Rupert	78	1-	1	53	24		\$600.00		\$600.00		
Balance of district	1			1	1		\$000.00		\$000.00		
Revelstoke:	1			1							
City of Revelstoke	21	W. B.		19	2		50.00		50.00		
Balance of district.	2			1	1		25.00		25.00		
Rossland-Trail:							20.00		20.00		
City of Rossland	8		Table 1		8		210.00		210.00		
City of Trail	4	= 11 Y			4		100.00	Section 1	100.00		
Balance of district	3				3		75.00		75.00		
Saanich:				24.48		A.					
Municipality of Saanich	1				1		25.00		25.00		
Salmon Arm:		9635						The second	0.00		
City of Salmon Arm	12	6	24	5	1		25.00		25.00		
Municipality of Salmon Arm.	1				1		25.00		25.00		
Similkameen:						100					
Municipality of Penticton	84	20		62	2	1	50.00		50.00		
Balance of district	22			13	8	1	175.00	\$30.00	205.00		
Skeena	9			5	4		100.00		100.00		
South Okanagan:											
City of Kelowna	11	10			1		25.00		25.00		
Municipality of Summerland	2			2							
Vancouver	1,342	1,012	17	272	9	32	225.00	530.00	755.00		
Victoria:		CAR									
City of Victoria	67	3		44	20	/	535.00		535.00		
Municipality of Oak Bay	1				1		25.00	1	25.00		
Yale:			17				71	To Toler			
City of Merritt	2	1	1	1							
Balance of district	3			2	1		25.00		25.00		
Totals	2,104	1,120	27	620	278	59	\$7,125.00	\$1,265.00	\$8,390.00		
	The same										

Section 40.—Supplying Liquor to a Minor.

Alberni-Nanaimo:				70	100		
City of Port Alberni	1	1	 				
City of Nanaimo	1	1	 				
Cariboo	1	1	 		\		
Chilliwack:		27.5					1
City of Chilliwack	1	1	 			1	
Balance of district	2	1	 	1		\$300.00	 \$300.00
Columbia	1		 1				/
Cranbrook:				-			
City of Cranbrook	1		 1				
Dewdney:							
Municipality of Kent	1		 1				
Balance of district	1	1	 				-
Esquimalt:							
Balance of district	1		 1				
Fort George:					-		
City of Prince George	1		 1				
Kaslo-Slocan:			1	12.00			
Balance of district	1	1	 				
Lillooet	1	1	 				

PROSECUTIONS, COMPILED FROM MONTHLY REPORTS RECEIVED FROM POLICE—Continued.

Section 40.—S	supply	ny Ln	quor	io a i	wino	r—U	ontinuea.		24.2
					I	DISPOSI	TION.		
Electoral District.	No. of Cases.	Sentence suspended.	Dismissed.	Gaol.	Fined.	Bail estreated.	Fines collected.	Bail estreated.	Total.
Nelson-Creston: Balance of district Prince Rupert: Balance of district	3	3		-					
Revelstoke: City of Revelstoke	1		1						
Rossland-Tral: City of Rossland Similkameen:	2			2					
Balance of district Skeena	5 1	1	1	2 1	1		\$300.00		\$300.0
South Okanagan: Municipality of Summerland Vancouver	1 1		1	1					
Totals	29	12	4	11	2		\$600.00		\$600.00
Prince Rupert: City of Prince Rupert	1 1	1		1 1					
LillooetPrince Rupert:	1	1							
South Okanagan: City of Kelowna	2 6	1 3		1 3			7		
Section 43.—St	upplyin	ng Liqu	uor t	o an	Inter	dicte	d Person.		
Alberni-Nanaimo: City of Port Alberni Columbia Comox:	2 2		1 1		1 1		\$50.00 300.00		\$50.00 300.00
Balance of district Islands Prince Rupert:	1		1	1					
City of Prince Rupert	2	2		1					
Totals	9	2	3	2	2		\$350.00	1 31 1	\$350.00
Section 44.—Interdicted Pers		king A Licens				Pern	nit; Interd	licted Per	son
Atlin	1			1					

Balance of district Totals.....

PROSECUTIONS, COMPILED FROM MONTHLY REPORTS RECEIVED FROM POLICE—Continued.

Section 46.—Improper Use of Permit.

Sectio	n 46.–	-Impr	oper	Use	of P	ermit.			
				9 1	Г	ISPOSIT	TION.		
Electoral District.	No. of Cases.	Sentence suspended.	Dismissed.	Gaol.	Fined.	Bail estreated.	Fines collected.	Bail estreated.	Total.
Cowichan-Newcastle: City of Duncan Grand Forks-Greenwood: City of Grand Forks Vancouver Totals	1 1 2 4	 	1	1	1		\$50.00 	III I	\$50.00 \$50.00
Section 47.—Permitting		enness luence				or to	a Person ı	under the	~ ¥ * * * * * * * * * * * * * * * * * *
Peace River Yale: City of Merritt Totals	1 1 2		1		1 1		\$50.00 \$50.00		\$50.00 \$50.00
Section 48.—Keeping or co		ing Lie				ert of	an Inn ot	her than	a
Chilliwack: Balance of district Fernie: City of Fernie Lillooet New Westminster Prince Rupert: City of Prince Rupert Totals	1 2 1 10 1 15		1 1 2		2 1 1 1	9	\$100.00 50.00 100.00 \$250.00	\$800.00	\$100.00 50.00 900.00 \$1,050.00
Section 50.—Keeping or sellin	havin ng Non						ersons eng	gaged in	9, 10, 10, 10, 10, 10, 10, 10, 10, 10, 10
Alberni-Nanaimo: City of Port Alberni Comox: Balance of district Kamloops: City of Kamloops Nelson-Creston: Balance of district New Westminster Vancouver	1 1 1 1 1 1 1 1 1 1 1 1 1 1 1 1 1 1 1 1	1			1 1 . 1	14	\$50.00 75.00 50.00	\$700.00	\$50.00 75.00 50.00 700.00
Totals Section 50A.		pina o	f Lio	uor i	in a i	Resta	\$175.00 urant.	\$700.00	\$875.00
Burnaby: Municipality of Burnaby Chilliwack: Balance of district Columbia	2 1 1	1	 1		2		\$350.00		\$350.00

PROSECUTIONS, COMPILED FROM MONTHLY REPORTS RECEIVED FROM POLICE—Continued.

Section 50A.—Keeping of Liquor in a Restaurant—Continued.

Cowichan-Newcastle:									
Electoral District.	No. of Cases.	Sentence suspended.	Dismissed.	Gaol.	Fined.	Bail estreated.	Fines collected,	Bail estreated.	Total.
	1				1		\$50.00		\$50.00
Fort George:			- 50				1		
	3		1		2		100.00		100.00
City of Kamloops							The state of the s		125.00
	1		48	-	1		50.00		50.00
	3				3		150.00		150.00
	1		1					-	
Vancouver	1	20		-	7		450.00		450.00
	1	1							
	52	22	12		18		\$1,275.00		\$1,275.00
Section	52.—U	Inlaw	ully	actin	g as	Agen	ıt.		
	1		1			-			1.6
Section 53.—	Selling.	or de	aling	in B	eer o	r Ne	ar-beer.		
	9	1			1		\$400.00		\$400.00
Burnaby:	2						φ400.00		φ±00.00
	1		1	7					
Municipality of Surrey	A CONTRACTOR OF THE PARTY OF TH				The Part of the Part of				300.00
		1000							300.00
THE RESIDENCE OF THE PARTY OF T			7.40						\$1,000.00
Section 66.—L	iquor i	n Poss	essio	n of	Inter	dicte	d Person.		
							850.00		ero o
	1				1		\$50.00		\$50.00
	1				1		50.00		50.0
	. 1			1					
Totals	3			1	2		\$100.00		\$100.00
Section 78	A.—A1	plicat	ion t	o pac	llock	Pren	vises.		
Vancouver	3		3	100			1 1 1 1 1 1 1 1 1 1 1 1 1 1 1 1 1 1 1		
Section 81.—Interdicted	Person	refusi	ing I	nforn	natio	n as	to Source	of Supply	
Nelson-Creston:							2		
Balance of district	. 1			1			***************************************		
		The same of the same of	1000	1000000	A CONTRACTOR	No. of the State o	STATE OF THE PARTY	-0.000	DETECTION 419
Prince Rupert: City of Prince Rupert	1			1					

APPENDIX C.

REGULATIONS.

Regulations and amendments thereto made by the Liquor Control Board pursuant to the provisions of section 119 of the "Government Liquor Act" during the period April 1st, 1935, to March 31st, 1936, are as follows:-

Regulation No.	Subject.	Order in Council No.	B.C. Gazette Reference.
1 (amendment)	Prescribing form of application and Special Permit under clause (b) of section 11 of the "Government Liquor Act" for Druggist, Physician, Dentist, or Veterinary, and also for persons engaged in mechanical or manufacturing business or in scientific pursuits		Fab 20 1026 page 207
28 (amendment)	Prescribing hours of sale and consumption of beer in premises covered by Beer Licence in Cariboo Electoral		Feb. 20, 1936, page 307.
28 (amendment)	District	405/35	April 11, 1935, page 467.
	to Transfer of Beer Licence	1099/35	Sept. 5, 1935, page 1247.

RE AMENDMENT TO REGULATION No. 1.

(B. C. Gazette reference, February 20th, 1936.)

Resolution No. 6832.—Resolved, That Regulation No. 1 of the Regulations of the Liquor Control Board be amended by deleting therefrom sections 2 and 4 thereof, and by substituting therefor the following sections:

"2. The application for a Special Permit, and the Special Permit, for use by a Druggist, Physician, Dentist, or Veterinary, as required by clause (b) of section 11 of the Government Liquor Act' shall be serially numbered and shall be in the following form:-

(Royal Arms.)

'GOVERNMENT LIQUOR ACT.'

APPLICATION FOR SPECIAL PERMIT.

(Druggist, Physician, Dentist, or Veterinary.)

I, [name in full], of [street No. and city] [Province], profession , being a properly qualified and duly within the meaning of the 'Government Liquor Act,' lawfully and regularly engaged in the practice of my said profession, hereby apply for a Special Permit to purchase liquor for use in accordance with section 11 of the 'Government Liquor Act' and the regulations made thereunder.

25c.

SPECIAL PERMIT.

This is to certify that the above-named applicant is entitled to purchase liquor for use only in accordance with section 11 of the 'Government Liquor Act' and the regulations made thereunder.

Issued at , B.C., this day of , 19 .

This permit is not transferable and expires on December 31st, 19 .

(Signature of applicant and permit-holder) ...

Attested by (official position, Vendor, etc.) ...

LIQUOR CONTROL BOARD.

No.

(Signature of issuer)

"4. The application for a Special Permit, and the Special Permit, required by clause (b) of section 11 of the 'Government Liquor Act,' relating to a person engaged within the Province in mechanical or manufacturing business or in scientific pursuits requiring liquor for use therein, shall be serially numbered and shall be in the following form:-

(Royal Arms.)

'GOVERNMENT LIQUOR ACT.'

APPLICATION FOR SPECIAL PERMIT.

(Person engaged in Mechanical or Manufacturing Business or in Scientific Pursuits.)

I, [name in full], of [street No. and city] [Province], being engaged in the business of application for a Special Permit to purchase liquor for use in business as a .

25c

SPECIAL PERMIT.

This is to certify that the above-named applicant is entitled to purchase liquor for use only in business as a in accordance with the provisions of the 'Government Liquor Act' and the regulations made thereunder.

Issued at , B.C., this day of , 19 .

This permit is not transferable and expires on December 31st, 19.

(Signature of applicant and permit-holder)

Attested by (official vosition, Vendor, etc.)

LIQUOR CONTROL BOARD.

(Signature of issuer) "

No.

RE AMENDMENT TO REGULATION No. 28.

(B.C. Gazette reference, April 11th, 1935.)

Resolution No. 6282.—Resolved, That Regulation No. 28 of the Regulations of the Liquor Control Board, approved by Order in Council No. 1292 on the 22nd of October, 1934, be amended as follows:—

Paragraph (7) of clause (i) of section (4) of Regulation No. 28 of the Liquor Control Board is hereby amended by striking out the word "and" immediately preceding the word "Lillooet," and by adding the following words after the word "Lillooet": "and Cariboo."

RE AMENDMENT TO REGULATION No. 28.

(B.C. Gazette reference, September 5th, 1935.)

Resolution No. 6575.—Resolved, That Regulation No. 28 of the Regulations of the Liquor Control Board, approved by Order in Council No. 1292 on the 22nd of October, 1934, and subsequent amendments thereto, be further amended as follows:—

Paragraph 7 of clause (i) of section (4) of Regulation No. 28 of the Liquor Control Board is hereby amended by striking out the word "and" immediately preceding the word "Cariboo," and by adding the following words after the word "Cariboo": "and Grand Forks-Greenwood."

RE AMENDMENT TO REGULATION No. 28.

(B.C. Gazette reference, September 5th, 1935.)

Resolution No. 6576.—Resolved, That Regulation No. 28 of the Regulations of the Liquor Control Board, approved by Order in Council No. 1292 on the 22nd of October, 1934, and subsequent amendments thereto, be amended as follows:—

Section 7 of Regulation No. 28 of the Liquor Control Board is hereby amended by deleting the following words:—

"Every transferee of a Beer Licence shall, before filing his application for the Board's consent to such transfer, give notice of his intention to apply to the Board for such consent, by advertisement in the prescribed form, published for at least four (4) weeks preceding the date of filing his application, in a newspaper published or circulating in the locality in which the licensed premises are situate."

And by substituting therefor the following:-

"Every transferee of a Beer Licence shall, before filing his application for the Board's consent to such transfer, give notice of his intention to apply to the Board for such consent, by advertisement in the prescribed form, published for at least four (4) consecutive weeks preceding the date of filing his application, in a newspaper published in the locality in which the licensed premises are situate, and if no newspaper is published in that locality, then in a newspaper circulating in that locality, and where there is a daily newspaper published in the locality in which the licensed premises are situate, the publication of the advertisement required shall be in a daily newspaper."

"GOVERNMENT LIQUOR ACT."

PRICE-LISTS.

Orders in Council passed during the period April 1st, 1935, to March 31st, 1936, confirming the prices of liquor included in the undermentioned Price-lists, were as follows:—

Price-list.	O.C. No.	Date approved.	Remarks.
No. 1. Wines, Spirits, Liqueurs, and Imported Ale and Stout	513	26-4-35	Rescission and provision for Issue
	690	31-5-35	Amendment.
	911	20-7-35	Addition.
	1100	30-8-35	Addition.
	1117	6-9-35	Amendment.
	1341	13-11-35	Addition.
	1483	12-12-35	Amendment and addition.
	316	24-3-36	Rescission.
No. 3. Beer, Ale, and Stout (British Columbia and Eastern Canadian)	910	20-7-35	Addition.
	17	7-1-36	Addition.
	128	31-1-36	Amendment.
	100	31-1-36	Amendment.
No. 7. Draught Beer	128	31-1-36	Amendment.
	100	31-1-36	Amendment.
No. 8. Pure Grain Alcohol for Hospitals which are not exempt from payment of sales tax and are in receipt of Government aid;			
and the University of British Columbia for scientific purposes No. 8a. Pure Grain Alcohol for Hospitals which are exempt from pay-	631	21-5-35	Amendment.
ment of sales tax and are in receipt of Government aid No. 8B. Pure Grain Alcohol for Public Hospitals, certified to by the Department of National Health, not in receipt of Government	631	21-5-35	Amendment.
aid and exempt from payment of sales tax	631	21-5-35	Amendment.
bia or the Dominion	631	21-5-35	Amendment.

PREMISES PURCHASED, LEASED, AND RENTED BY LIQUOR CONTROL BOARD AS AT MARCH 31ST, 1936.

Premises.	LE.	ASE.	Monthly	and the same of th
City or Town.	Date of Expiry.	Duration.	Rental.	Remarks.
Administrative Offices.				
Victoria:				
Rooms 400B, 410-418, and 423,			0045.00	W-411
Belmont Building			\$245.00	Monthly tenancy, including light, heat,
Warehouses.				water, and janitor service.
TT: 1 . 1010 TH C CL .			000.00	Monthly tenancy.
Victoria, 1019 Wharf Street		7	600.00	Monthly tenancy.
847-863 Beatty Street				L.C.B. property.
869 Beatty Street, basement				L.C.B. property.
premises			100.00	Monthly tenancy.
Government Liquor Stores.		100000000000000000000000000000000000000		
Abbotsford	30-9-40	5 years	50.00	
Ashcroft	30-11-38	3 years	35.00	
Anyox			15.00	Monthly tenancy.
Atlin				L.C.B. property; living-quarters rented,
				\$5 per month.
Burns Lake	31-5-37	3 years	30.00	
Campbell River	31-8-36	2 years	35.00	
Chilliwack	31-7-38	3 years	75.00	
Cumberland	30-9-38	5 years	35.00	Includes heat.
Cranbrook	31-3-38	3 years	50.00	
Creston	-		30.00	Monthly tenancy.
Courtenay			30.00	Monthly tenancy.
Coalmont			20.00	Monthly tenancy; living-quarters rented, \$5 per month.
Cloverdale	30-11-36	5 years	30.00	φο per monen.
Duncan	30-4-36	2 years	50.00	
Esquimalt	30-9-37	7 years	60.00	
Fernie	10 3 202 4	1000	55.00	Monthly tenancy; includes heat.
Field	30-6-38	3 years	35.00	
Greenwood			35.00	Monthly tenancy.
Golden	31-8-37	7 years	50.00	
Goldbridge			40.00	Monthly tenancy.
Grand Forks			40.00	Monthly tenancy.
Hope			25.00	Monthly tenancy.
Invermere		1111	20.00	Monthly tenancy. Monthly tenancy.
KasloKelowna	30-6-36	2 years	15.00 50.00	Monthly tenancy.
Kamloops	50-0-50	2 years	30.00	L.C.B. property.
Kimberley			40.00	Monthly tenancy.
Keremeos			25.00	Monthly tenancy.
Langley Prairie	30-6-36	3 years	25.00	
Ladysmith	31-7-40	5 years	40.00	
Ladner			30.00	Monthly tenancy.
Lillooet				L.C.B. property.
Mission				L.C.B. property.
Michel			50.00	Monthly tenancy; includes heat and water.
McBride			20.00	Monthly tenancy.
Merritt				L.C.B. property; living-quarters rented, \$15 per month, plus half heating costs.
Nelson	30-11-40	10 years	175.00	Includes heat and water.
New Westminster	31-5-36	5 years	175.00	
New Denver	01 0 00		30.00	Monthly tenancy.
North Vancouver.	28-2-38	3 years	40.00	
Nanaimo	31-10-40	5 years	100.00	
Oliver			25.00	Monthly tenancy.
			THE REAL PROPERTY.	

APPENDIX C—Continued. PREMISES PURCHASED, LEASED, AND RENTED BY LIQUOR CONTROL BOARD

AS AT MARCH 31ST, 1936,—Continued.

PREMISES.	LE.	ASE.	Monthly	
City or Town.	Date of Expiry.	Duration.	Rental.	Remarks.
Government Liquor Stores —Continued.				
Prince Rupert				L.C.B. property.
Prince George		2 ()	55.00	Monthly tenancy.
Parksville		ASSESSMENT OF THE PARTY OF THE	15.00	Monthly tenancy.
Princeton	30-11-39	4 years	40.00	
Pouce Coupe	30-11-36	3 years	30.00	
Port Alberni	30-11-37	3 years	50.00	
Penticton	28-2-43	7 years	50.00	First 2 years.
1 en dicton	20 2 10	, , , , , ,	60.00	Subsequent 5 years.
Powell River			90.00	Monthly tenancy; includes heat.
Port Coquitlam.			50.00	Monthly tenancy; living-quarters rented, \$25 per month.
Quesnel			45.00	Monthly tenancy.
Qualicum			15.00	Monthly tenancy.
Revelstoke				L.C.B. property; living-quarters rented, \$10 per month.
Rossland			40.00	Monthly tenancy; includes light, heat, and water.
Smithers			35.00	Monthly tenancy.
Stewart			65.00	Monthly tenancy.
Sidney			25.00	Monthly tenancy.
Salmon Arm	31-7-38	3 years	35.00	additing benancy.
Terrace	01 1 00	Jears	20.00	Monthly tenancy.
Trail	30-6-36	3 years	75.00	Monthly centality.
Vancouver:		Jears	10.00	
833 Pender Street West			275.00	Monthly tenancy; includes heat and water.
230 Hastings Street East)			210.00	Monthly tenancy; includes heat and water.
Rear 238 Hastings St. East (31-7-45	10 years	425.00	Includes heat, except rear premises.
822–826 Hornby Street	30-9-45	10 years	425.00	includes heat, except rear premises.
214-6-8 Carrall Street	31-7-40	10 years	500.00	
869 Beatty Street	01 1 40	10 years	87.50	Monthly tenancy.
775 Davie Street	30-11-38	7 years	150.00	First 2 years.
115 Davie Street	00 11 00	, years	200.00	Second 2 years.
			275.00	Last 3 years.
Victoria:			275.00	Last 3 years.
716 Johnson Street	30-9-41	10 years	225.00	
634 Humboldt Street	30-9-41		250.00	Mandala dansar
Vernon			75.00	Monthly tenancy.
Williams Lake	31-5-36	9		Monthly tenancy.
TI HIIIdillo Llane	91-9-90	2 years	35.00	
Yahk			30.00	Monthly tenancy; living-quarters rented, \$5

STATEMENT OF PRESCRIPTIONS ISSUED BY PHYSICIANS AND HONOURED AT GOVERNMENT LIQUOR STORES AND DRUGGISTS DURING PERIOD APRIL 1ST, 1935, TO MARCH 31ST, 1936.

May June July August September October November	v	ANCOUV	ER PHY	SICIAN	s.		Victoria	A PHYS	OUTSIDE PHYSICIANS.					
Month.	Vancouver Vendors.	Vancouver Druggists.	Outside Vendors.	Outside Druggists.	Total.	Victoria Vendors.	Victoria Druggists.	Outside Vendors.	Outside Druggists.	Total.	Outside Vendors.	Outside Druggists.	Total.	
1935. April May June July August September October November. December	4 5 4 5 5 7 2 7	11 25 16 8 12 8 11 16 15			15 30 20 8 17 13 18 18 22	1 1 2 4 1 3 2 4	12 11 5 16 12 10 19 11 25			12 12 6 18 16 11 22 13 29	4 3 	33 19 32 25 30 34 44 49 67	37 22 32 27 31 35 46 53 78	
1936. January February March Totals	5 2 5 5	6 12 11 151	- A		11 14 16	1 1 20	12 9 15			12 10 16	2 3 1 34	36 19 33 421	38 22 34 455	

STATEMENT OF PERMITS ISSUED FROM APRIL 1ST, 1935, TO MARCH 31ST, 1936.

Description.	Number issued.	Price.	Amount.
Individual Liquor Permits, Sec. 11 (a)	176,210	\$0.25	\$44,052.50
Druggists, Physicians, Dentists, and Veterinaries, Sec. 11 (b)	65	.25	16.25
Hospitals, Sanatoriums, etc., Sec. 11 (b)	40	.25	10.00
Mechanical, Manufacturing, and Scientific Pursuits, Sec. 11 (b)	20	.25	5.00
Ministers of the Gospel, Sec. 11 (c)	15	.25	3.75
Special Pormits Con 11 (d)	691	1.00	691.00
Special Permits, Sec. 11 (d)	{ 573	2.00	1,146.00
Total			\$45,924,50

											989	PRO	SECUTION	ONS.		MARK			ВЕ	ER.	CL		Veree	RANS'	Bagw	ERS.	Dis
Electoral Districts.	Government Liquor Stores.	Net Sales.	Gross Profits.	Operating and Administration Costs.	Net Profit.	Cities and Municipalities.	Balance of District, Provincial Police Stations.	No. of Cases.	entence uspended.	rismissed.	aol.	Fined.	Bail estreated.	Fines collected.	Bail estreated.	Total.	Interdiction Orders.	Permits cancelled.	April 1st to Dec. 31st, 1935.	Jan. 1st to March 31st, 1936.	April 1st to Dec. 31st, 1935.	Jan. 1st to March 31st, 1936.	-	- 45	April 1st to Dec. 31st, 1935,	Jan. 1st to March 31st, 1936.	April 1st to Dec. 31st, 1935.
Alberni-Nanaimo	Port Alberni	\$144,042.15	\$45,049.28	\$5,556.39	\$39,492.89	Alberni			2	-							1	4.8		1 I	408	- 128	- PAS	- IN SECOND	- 120 × 120 ×	- SMS	44S
	Nanaimo	240,175.45	75,106.44	10,956.18	64,150.26	Port Alberni Nanaimo	Alberni Nanaimo	11 7	3	1		6 4	=	\$200.00 475.00 25.00		\$700.00	8 2	1	_	4 14 8		3	=	=	=	=	-
tlin	Anyox Atlin	46,344.40 39,240,20	13,611.15 12,159.58	4,102.48 3,235.98	9,508.67 8,923.60		Anyox \ Atlin \					3															
3urnaby	Stewart Port Coquitlam	54,415.15 32,140.85	16,888.54	4,185.72 2,495.69	12,702.82 7,675.02	Burnaby	Telegraph Creek	19	2		5	11	1	75.00 575.00	\$25.00	75.00		anne .		4	1	2		1			
at taxy	100000000000000000000000000000000000000	02,140.00	10,110.11	2,400.00	1,010.02	Port Coquitlam Port Moody Fraser Mills		1 2			1 2	4	_	100.00		700.00				2 2 1		=					
Cariboo	Quesnel. Williams Lake	101,412.00 50,306.90	31,566.43 15,704.20	4,820.46 3,178.06	26,745.97 12,531.14	Coquitlam	Quesnel Williams Lake				1					700.00		-				-		-			100
	Chilliwack					Chilliwack	Hanceville	18	16	2	9	3		125.00		125.00	1			11			-	-		-	-
Chilliwack	Abbotsford	99,542.15 43,164.70	30,793.08 13,416.55	5,663.72 3,570.92	25,129.36 9,845.63	Chilliwhack Sumas	Abbotsford)	1	-		1	=	_	75.00			_			_		=	=	1	=	=	
Columbia	Golden	33,339.55 23,101.55	10,415,31 7,228,67	3,154.92 2,335.52	7,260.39 4,893.15		Chilliwack Solden Invermere	11	4	3	3	2 5	-	350.00 400.00		425.00 400.00	13	4		6	-	-		1	-		-
Comox	Invermere Field Courtenay	23,101,35 18,855.05 67,471.90 52,007.30	6,038.52	2,305.11 3,282.61	4,893.15 3,733.41 17,713.30	Courtenay	Canal Flats	2	1			1		25.00		400,00				2	_	1					
	Cumberland Campbell River Parksville Qualicum	61,940.90 15,552.05	16,296.16 19,294.01 4,805.53	3,266.15 3,090.84 2,155.80	13,030.01 16,203.17 2,649.73	Cumberland	Courtenay Campbell River Port Alice	14	1		3	10		700.00		795.00	1	1		5	-	-			-	-	-
		13,825.80	4,230.20	1,983.45	2,246.75		Alert Bay Qualicum									725.00				13							
Cowichan-Newcastle	Duncan Ladysmith	121,435,30 62,170.40	38,157.76 19,312.99	5,623.29 3,303.50	32,534.47 16,009.49	Duncan Ladysmith North Cowichan	Ladysmith	4 3		1	2	6 3 1		200.00 100.00 25.00						2 5 2		2	=	1 1	_	_	
							Duncan Chemainus	2	-	-	-	2	-	75.00		400.00	-	1	1	7	-	-	-	-		-	-
Cranbrook	Cranbrook Kimberley Yahk	152,581.90 90,567.25 25,004.65	47,755.09 28,561.83 7,802.59	5,428.06 3,781.10 2,442.14	42,327.03 24,780.73 5,360.45	Cranbrook	Cranbrook	19	5	1	26	16	-	675.00 375.00		1,050.00	4	-	1	8		1	-	-	-	1	-
Delta	Cloverdale	26,321.35	8,188.57	2,781.15	5,407.42	Delta	Yahk	4		-		3	1	75.00	50.00	1,050.00	1		1	9		1					
	Langley Prairie	29,886.35 - 17,840.25	9,389.59 5,614.71	2,461.82 2,721.00	6,927.77 2,893.71	Surrey_ Richmond_	-	9 6	2 1 1		1 1	1 7 3		25.00 525.00 375.00	25.00		1		2	2				 1	=		
Dewdney	Hope Mission	46,458.95 63,187.20	14,483.31 19,670.03	2,662.06 3,922.70	11,821.25 15,747.33	Matsqui Kent Maple Ridge		4 1			3	1 1		50.00 400,00		1,075.00			_		_				_	_	_
		00,101.20	19,010.00	8,822.70	10,747.03	Pitt Meadows Mission	Agassiz-Hope	8	1	_		- 5	_	175.00		625,00	1 7	1		3				1 1	=		_
Cequimalt	Esquimalt	143,981.05	44,786.76	5,366.74	39,420.02	Esquimalt	Esquimalt	8 7		_	7 2	1 5		25.00 250.00		275.00		Marine Marine	2	5 7	=		=		_	=	
'ernie	Pernie Michel	88,906.35 52,855.20	27,694.16 16,681.82	4,684.85 3,714.51	23,009.31 12,967.31	Fernie	Fernie]	13	_	3 2	5	5		175.00 1,700.00		1,875.00	3	_		8		2	-	1	_	1	-
ort George	Prince George	107,062.45 13,722.10	83,311.14	4,474.55	28,836.59	Prince George	Prince George	17	2	2	1	12		375.00			1	_	_	8		1	_		_	_	_
	actrice	18,722.10	4,323.22	2,127.25	2,195.97		Giscome Red Pass McBride	2	1	-		1	_	50.00		425.00	2	_		5		_	-			-	2
Frand Forks-Greenwood	Grand Forks Greenwood	37,022.90 37,109.75	11,481.28 11,472.90	3,229.78 2,740.15	8,251.50 8,732.75	Grand Forks Greenwood		9 6	=		3 5	6 1	-	175.00 25.00			6	_	=	5 2				=	_	_	_
slands	Sidney	19,440.50	6,028.80	2,333.58	3,695.22		Grand Forks} Greenwood} Ganges	3	-	-	-	3	_	125.00		325.00	-	_		6	_	-	-		-	-	
amloops	Kamloops	229,951.50	71,746.85	11,172.24	60,574.61	Kamloops	Sidney}	7 16	4	2	3	3 7	_	75.00 850.00		75.00	4	-		2		1	_	1		_	-
Taslo-Slocan	Kaslo	13,173.35	4,074.17	2,238.75	1,835.42	Kuslo	Blue River	4	1	-	2	1		25.00		875.00			_	1		-	-	/		-	-
asso-Stocan	New Denver	28,623.70	8,966.07	2,521.61	6,444.46	Slocan	Kaslo Nakusp	3	1		2					***************************************	1	2	2	6				1		-	-
illooet	Asheroft Lilloget	37,325.30 36.400.15	11,664.73 11,263.20	2,897.56	8,767,17		New Denver] Lillooet] Clinton																				
	Goldbridge	54,468.50	17,332.10	2,937.30 3,154.49	8,325.90 14,177.61		Squamish Asheroft Lytton	22	6		7	9	-	600.00		600,00	8	8		14	_			-	-	-	-
daekenzie	Powell River	110,843.39	34,669.27	6,007.49	28,661.78		Ocean Falls																				
							Powell River Bella Coola Rivers Inlet	16		2	6	8	-	225.00		225.00	3	2		6		-			-	-	-
Nelson-Creston	Creston	37,400.70 260,117.60	11,691,65 81,158.51	2,974.86 11,392.06	8,716.79 69,766.45	Nelson	Creston	39 19	3	1	5	34 9	_	2,300.00 550.00		2,850.00	3	1	1	6	_	1		1	_	1	
New Westminster	New Westminster	399,760.25	125,460.19	17,996.43	107,463.76	New Westminster	Procter]	83	7	2	16	13	45	400.00	2,100.00	2,500.00		1			1	4		2	-	1	-
North Okanagan	Vernon	145,262.90	45,422.21	6,277.10	39,145.11	Armstrong Enderby Vernon		50	24		13	10		255.00	55.00			_		1 1 4		1 1 2	_	_	=		=
						Spallumcheen	Vernon		2	=	=	2	=	100.00		410.00	1 1					=	=	=	=		=
North Vancouver	North Vancouver	108,235.35	33,907.63	5,307.82	28,599,81	North Vancouver (City)	Enderby	6	1		4	1		50.00	-Carrie	410.00						2		1			
						North Vancouver (Mun.)	Bowen Island	2			=	2	=	25.00 100.00		175.00	=	=	_	1	三	=		Ξ	=	=	
9mineca	Burns Lake	32,730.95	10,210.66	2,610.44	7,600.22		Burns Lake} Vanderhoof}	_	-	_	_						1	_	-	5		_	_	_	_	1	_
eace River	Pouce Coupe	39,646.45	12,398.78	2,912.15	9,486.63		Fort St. John Rolla	6	_	1	2	3		75.00		75.00	1		1	3		_			_		
Prince Rupert	Prince Rupert	227,353.20	70,596.99	15,068.46	55,528.53	Prince Rupert	Hudson Hope	88	_	5	59	24		600.00			2	1	_	8		1	_	1	_	_	_
							Queen Charlotte City	5	-	1	1	3	-	575.00		1,175.00	1		-	1	-		-		-		-
ossland-Trail	Rossland Trail	68,798.00 225,348.42	21,303.95 70,739.37	3,290.86 8,086.40	18,013.09 62,652.97	Trail Tadanac	Rossland)	15 12 ——	=	=	2	13 12 —	_	435.00 2,500.00			13	_		7		1 -		=	=	1	
tevelstoke	Revelstoke	88,411.60	27,588.79	4,515.65	23,073.14	Revelstoke	Trail }	11 22	1	1	1 19	9	_	375.00 50.00		3,310,00	1	-		3		1	_	1	_		_
sanich						Saanich	Revelstoke	9	2	1	2	1 4		25.00 375.00		75.00 375.00	_	_		_	_	_	_	-	_	_	-
almon Arm	Salmon Arm	36,087.50	11,335.48	2,767.63	8,567.85	Salmon Arm (City) Salmon Arm (Mun.)	Chase	12	6		5	1 1	=	25.00 25.00		50.00		_				1	_			=	
imilkameen	Keremeos Oliver	14,034.20 28,837.30 118,301.75	4,389.42 9,063.61 36,932.28	2,131.83 2,457.64 6,849.41	2,257.59 6,605.97	Penticton	Princeton	84	20	-	62	2	-	50.00	-		8	1	Maria	_	-	-	-	1	-	-	_
	Penticton Princeton	75,327.15	23,593.16	6,849.41 4,376.91	30,082.87 19,216.25		Penticton	28	1	1	15	10	1	525.00	30.00	605.00	3	5	1	4	-	-	-	1	-	1	
keena	Smithers Terrace	41,258.10 23,564.55	12,935.27 7,285.28	2,668.59 2,356.22	10,266.68 4,929.06		Port Essington Terrace Hazelton	11		1	6	4		100.00		100.00	2			11		1	_				2
outh Okanagan	Kelowna	113,737.46	35,564.44	6,077.36	29,487.08	Glenmore	Smithers	16	12		1	3	-	375.00			2	1		_		2	_	_	_		
						Peachland Summerland	Kelowna	3	_	-	3	_	=			375.00		_							_	=	_
/ancouver	833 Pender Street West 230 Hastings Street East 820 Hornby Street	701,078.74 837,555.65	221,888.70 264,617.32 392,840.48	31,946.84 40,228.24 59,915.38	189,941,86 224,389,08 332,925,10	Vancouver		1,566	1,139	42	324	29	32	4,325.00	530.00	4,855.00	1	6	-	62	2	17	-	6	-	2	
	775 Davie Street 871 Beatty Street 214 Carrall Street	1,251,634.55 442,864.22 304,325.05 355,709.30	140,360.24 96,515.52 113,273.58	24,657.88 16,551.30 26,165.38	115,702.36 79,964.22 87,108.20																						
	Beer Licensee Mail Order	1,390,612.75 49,287.20	430,705.20 15,603.01	17,514.58 3,504.22	413,190.62 12,098.79	Vistoria								The l													
fictoria	716 Johnson Street 634 Humboldt Street Merritt	557,327.58 341,176.80 47,921.65	174,455.37 106,746.34 14,908.23	28,605.83 23,506.89 2,877.44	145,849.54 83,239.45 12,030.79	Victoria Oak Bay Merritt		73 1	1		1	22 1	=	1,135.00 25.00 50.00		1,160.00	7 9					5 3		5	=	1	
ale	Coalmont	22,512.10	7.096.00	2,158.37	4,937,63		Coalmont)						1000														

