UBC Social Ecological Economic Development Studies (SEEDS) Student Report

Whole Building Life Cycle Assessment: Three Olympic Venues Presentation Slides

Jason Burtwistle Kenneth Kutyn Adam Miller Zack Ross Clare Zemcov Radu Postole Darren Thomas Dennis Fan Sean Geyer Hillary Kernahan Josh Ruddock

University of British Columbia CIVL 498C April 6, 2011

Disclaimer: "UBC SEEDS provides students with the opportunity to share the findings of their studies, as well as their opinions, conclusions and recommendations with the UBC community. The reader should bear in mind that this is a student project/report and is not an official document of UBC. Furthermore readers should bear in mind that these reports may not reflect the current status of activities at UBC. We urge you to contact the research persons mentioned in a report or the SEEDS Coordinator about the current status of the subject matter of a project/report".

CIVL 498C: WHOLE BUILDING LIFE CYCLE ASSESSMENT

April 6th,2011

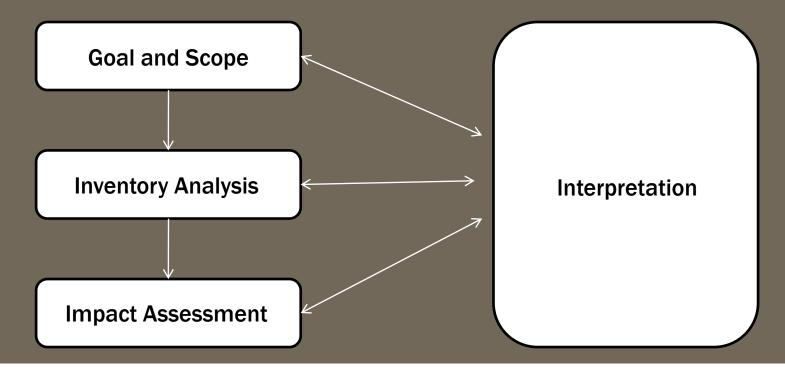
OVERVIEW

- Introduction
 - What is LCA?
 - How can it help?
 - Goal and Scope
- Tools and methodology
 - Software
- Results
 - Environmental impact potential
 - Sensitivity analysis
 - Uncertainties
- Conclusion
 - London 2012
 - Recommendations
 - Where do we go from here?

WHAT IS LCA?

Life Cycle Assessment

A technique used to analyze and assess environmental impacts associated with all the stages of a product's life within a chosen system boundary



EVERY PRODUCTS LIFE CYCLE IS CREATED BY THE CONNECTIONS BETWEEN PROCESSES...



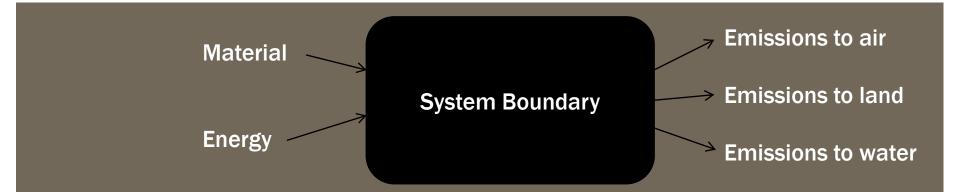
AND EACH PROCESS HAS INPUTS AND OUTPUTS TO WHICH IMPACT CAN BE ASSOCIATED



WHAT IS LCA?

- We can quantify and group these impacts into different environmental impact categories
- "Environmental accounting"
- Gaining attention as environmental stewardship increases
- ISO 14040, ISO 14044


GOAL HOW CAN LCA HELP?




- Evaluate the potential impacts associated with these emissions
- Interpreting the results within the context and scope of the study
- Get LCA data to facilitate more LCA data




- 3 Olympic Venues
- Cradle to gate
- Structure and envelope





Everyone !!!


Developers Engineers Architects Owners





Richmond Olympic Oval

- Officially opened on December 12, 2008
- Built to LEED Silver standards
- Maintained a 400m skating surface during the Olympics
- Hosted all speed skating events
- Now serves as a general athletics and convention center



Doug Mitchell Thunderbird Sports Center

- Opened on July 7, 2008
- Built to LEED Silver standards
- Renovation and Reconstruction of the Thunderbird Winter Sports Complex
- Hosted Ice and Sledge Hockey Events
- Home of the UBC Thunderbirds Hockey Teams



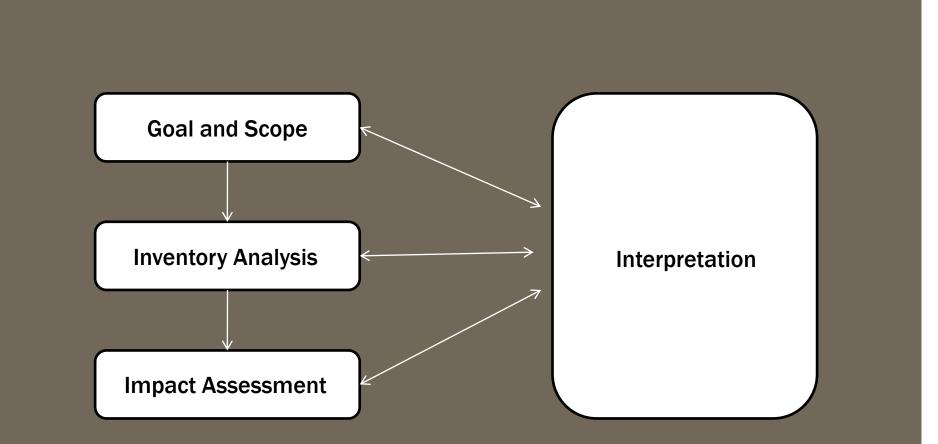
Thunderbird Winter Sports Center

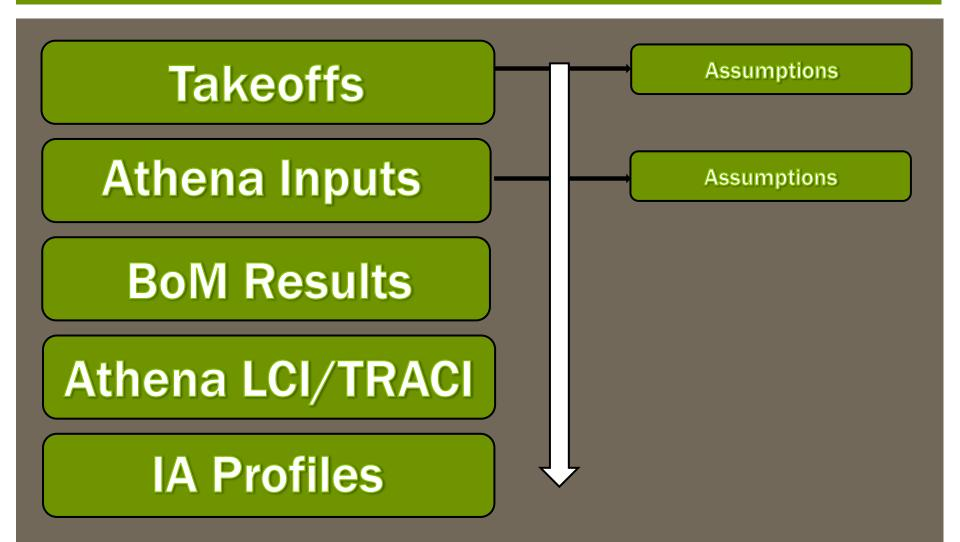
- Originally opened in 1963
- Expanded in 1968/1969
- 3 full-size rinks, curling arena and squash/handball courts
- Home of Canada's first national hockey team (1963)
- Father Bauer Arena was retained by the Doug Mitchell Center and used as a practice rink for the Olympics



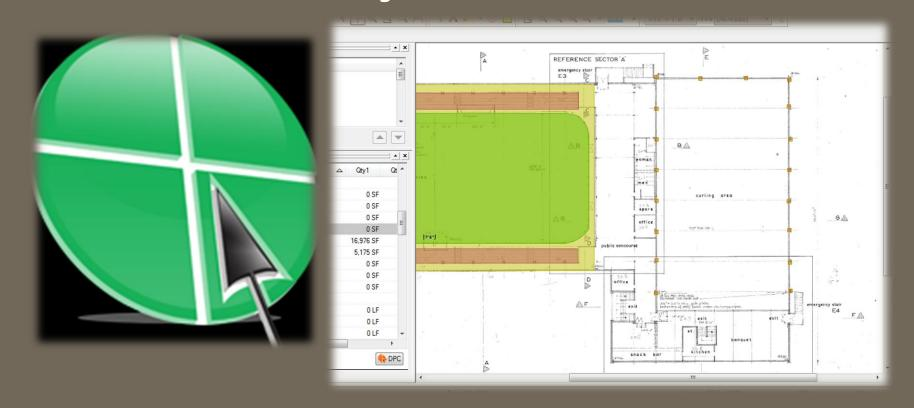
- The Father Bauer Arena is a portion of the current Doug Mitchell Thunderbird Sports Centre that remains from the original Thunderbird Arena construction.
- Life Cycle Impacts of Father Bauer Arena apportioned to LCA of Old Thunderbird as it was a part of the initial development.



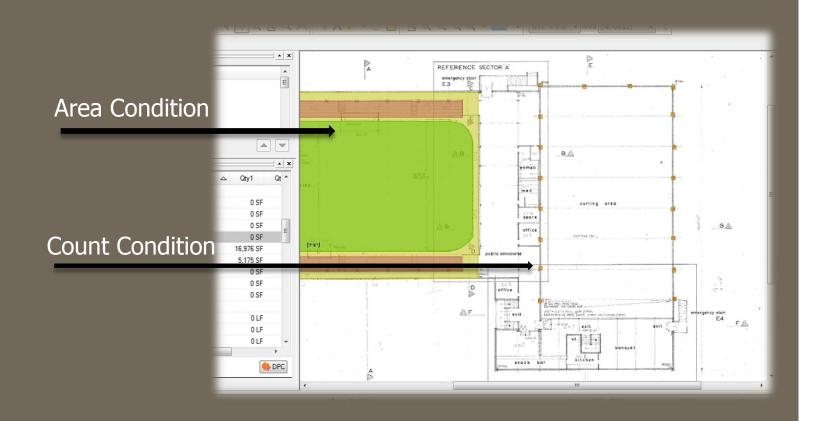




Takeoffs Using On-Screen Takeoff

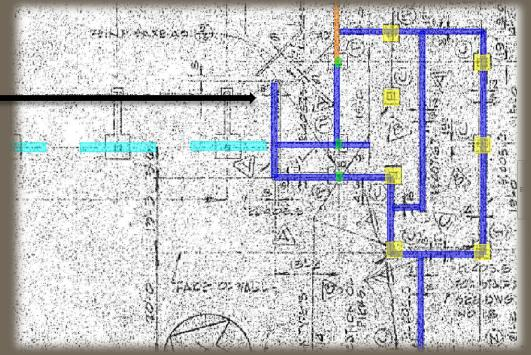


Takeoff Examples



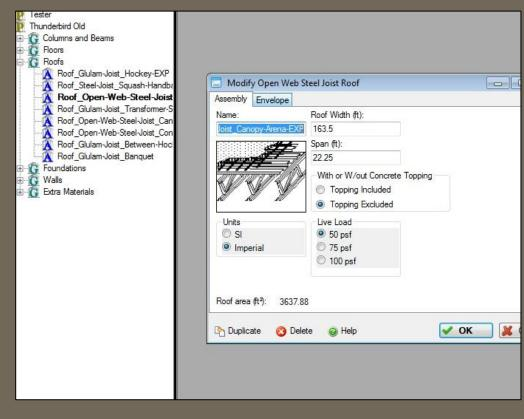
Takeoff Examples

Linear Conditions



Athena Inputs

Athena Impact Estimator 4.1



Inputs from Inputs Assumption Document

Findings entered into IE

Used to generate BoM

METHODOLOGY - TRANSPARENCY-

ipboard			▲ · ► = = + = + = + = Merge & Cen		Ex.	Styles	Cells		
F514	-	=SUM(F508							
A .			c	D		E	F		
				0		-			
	Workshop_T	nunderbird	Old Inputs Document (MASTER COPY))					
Assembly	Assembly Type		Assembly Name	Input Field	d	Known/Measured	IE Input		
undation	1.1 Concrete Footing					•			
			1.1.1 Footing_FWF2-Col_EXP68	Length (R)		ft'in" NST*6	60.		
				Width (R)			4.		
				Thickness (in) Concrete (psi)			19	0	
				Concrete flyash % Rebar			Avera		
			1.1.2 Footing_F3-Col_EXP68	Length (R)			16.0		
				Width (R)			. 8.0	0	
				Thickness (in) Concrete (psi)	1	17.8	19	0	
				Concrete flyash % Rebar		•	Avera		
			1.1.3 Footing_F4-Col_EXP68	Length (R)		OST*7'9"			
				Width (R)		7'9"	73		
		ASSEMBLY NAME			IN	INPUT FIELD		MEASURED	IE INPUT
						•••••			
		1.1.1 Footing_F1/F2-Col_EXP68						ft'in"	
					Length (ft)			OST*6	60
					Width (it) Thickness (in) Concrete (psi) Concrete flyash %			4.00	
								1.95'	1
								-	30
									Avera
	1				Rebar				

- Helps with Impact Estimator Inputs
- Provides transparency for all assumptions used during the project

Bill of Materials Output

Material	Quantity	Unit	Columns/ Beams	Floors	Roofing	Foundations	Walls
#15 Organic Felt	99836.10	m2			24959.025		
1/2" Moisture Resistant	1169.39	m2	2		1169.39		
1/2" Regular Gypsum	812.44	m2		812.44			
3 mil Polyethylene	224.38	m2					224.38
Aluminum	8.34	Tonnes		2			8.34
Ballast (aggregate stone)	6058570.25	kg	8	5739523.25	319047		6
Batt. Fiberglass	449.55	m2 (25mm)					449.55
Blown Cellulose	11297.36	m2 (25mm)			11297.36		
Cedar Wood Shiplap Siding	1850.52	m2	2	8			1850.52
Cedar Wood Tongue and	69.03	m2					69.03
Commercial(26 ga.) Steel	1488.49	m2					1488.49
Concrete 20 MPa (flyash av)	3589.31	m3		1652.93		1930.71	5.67
Concrete 30 MPa (flyash av)	168.97	m3	163.32				5.65
Concrete Blocks	68977.12	Blocks					68977.12
EPDM membrane (black, 60	722.53	kg					722.53
Expanded Polystyrene	361.65	m2 (25mm)			355.14		6.51





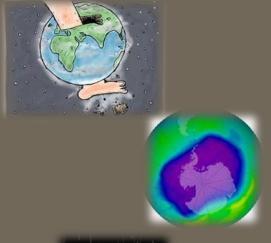
WHEN IS IN AN IN STATE

Selected Impact Categories include:

- Fossil Fuel Consumption
- Weighted Resource Depletion
- Smog Formation
- Global Warming Potential
- Ozone Layer Depletion
- Eutrophication Potential
- Human Health Respiratory Effects
- Acidification Potential

Source: http://www.epa.gov/nrmrl/std/sab/traci/







• Fossil Fuel Consumption

Category Indicator: MJ



- All fossil fuel, direct and indirect, used to transform or transport raw materials into products and buildings
- Characterized by Athena
- Expressed in fossil fuel consumption






• Weighted Resource Use

Category Indicator: kg of Resources

- The ecological weight of resources used on site
- Characterized by:
 - Land use and areas impacted
 - Duration of impacts
 - Ecological significance











Smog Formation

Category Indicator: kg NO_x equivalent

- Ground level ozone created through reaction of VOCs and NO_x in the presence of sunlight
- Effects human health
- Can reduce crop yield due to lack of sufficient photosynthesis
- Smog is worse in densely populated regions, especially in valley areas
 = VANCOUVER

http://www.cbc.ca/news/background/environment/smog.html



Global Warming Potential

Category Indicator: kg CO₂ equivalent

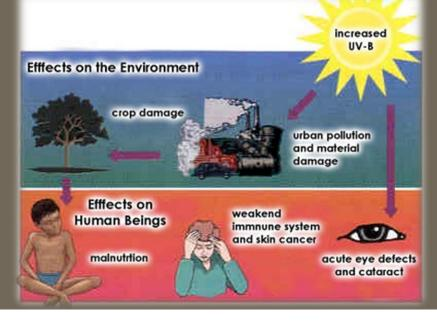
- Capacity to absorb infrared radiation, which heats the atmosphere
- Characterized by Intergovernmental Panel on Climate Change (IPCC)
- 11 of the past 12 years are among the warmest since 1850
- Arctic may have its first icefree summer by 2040

http://news.nationalgeographic.com/news

Ozone Layer Depletion

Category Indicator: kg CFC-11 equivalent

- Destruction of the upper atmospheric ozone column due to the emissions of substances (HFCs and Halons) relative to CFC-11
- Characterized by World Meteorological Organization (WMO)
- Increased UVB reaching the earth



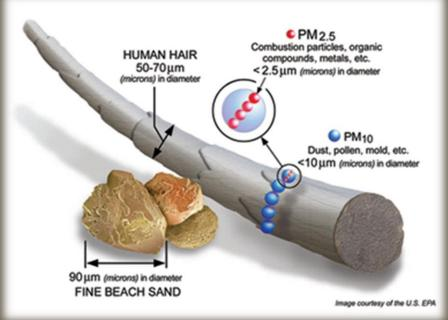
Eutrophication Potential

Category Indicator: kg Nitrogen equivalent

- Aquatic Eutrophication occurs when bodies of water are enriched with nutrients from waste water discharge resulting in algae over growth
- Characterized by US EPA
- Kills fish and shellfish
- Toxicity to human, marine mammals, livestock
- Effects recreation, industry, and ecosystem



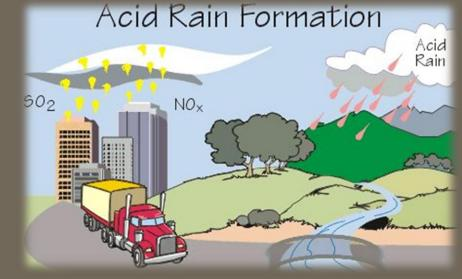
- Human Health Respiratory Effects
 - Category Indicator: kg PM2.5 equivalent
 - Exposure to airborne particulate matter less than 2.5 µm in size
 - Characterized by USA EPA
 - Effects human health
 - Coughing, wheezing
 - Worsens asthma, heart disease, pneumonia



Acidification Potential

Category Indicator: moles of H+ equivalent

- Capacity to form H+ ions from SO₂ and NO_x, increasing acidity of soil and water systems
- Characterized by US EPA
- Ecosystem changes
- Plant and animal mortality



Interpreting Results

- Grouping Impacts
 - Local, Regional, Global
- Normalizing Impacts
 - Benchmark comparisons



- Completeness Check Sensitivity Analysis
 - How sensitive/responsive certain categories are to changes in the model
 - What contribute most to the system (extraction, manufacturing, end of life)

Study Results

Building Characteristics

BUILDING CHARACTERISTICS - Thunderbird Old -

Building System	Specific Building Characteristics	The second secon					
Structure	Concrete and steel columns supporting concrete suspended slabs						
Floors	Ground Floor: Concrete slab on grade; First Floor: Suspended slab						
Exterior Walls	8" Concrete block with several smaller sections of cast-in-place walls						
Interior Walls	8" and 6" Concrete block construction with some wood stud partitions						
Windows	All windows assumed to be standard glazing						
Roof	Built-up roofs, Glulam and steel trusses						

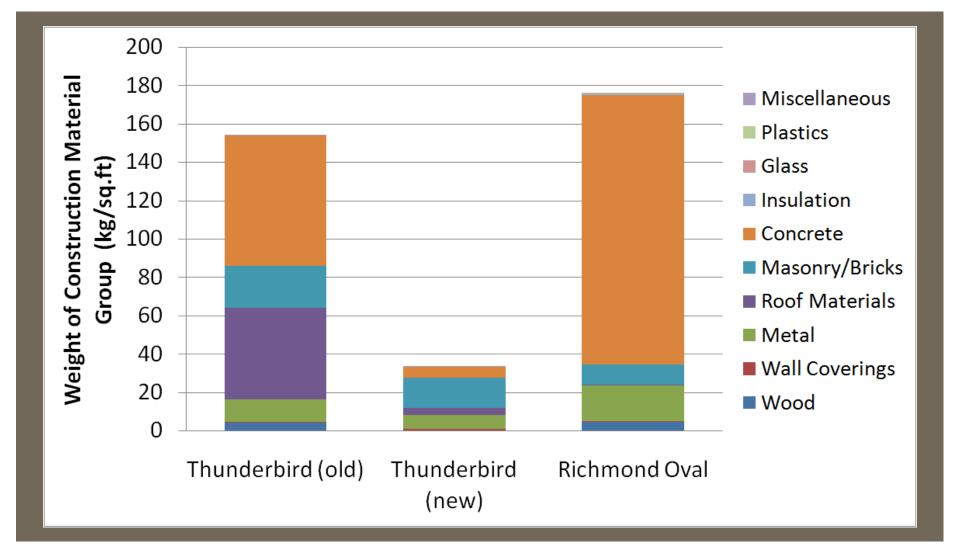
BUILDING CHARACTERISTICS - Thunderbird New -

		DEBUTTS CENTRE
Building	Creatite Duilding Characteristics	
System	Specific Building Characteristics	
Structure	Reinforced Concrete Frame, Concrete Block	
Floors	Foundation: Concrete Slab on grade; floors are precast concrete double T	
Exterior Walls	Foundation: Cast-in-place walls; Ground and the rest of the floors: concrete tilt-up and block, and wood stud	
Interior Walls	Foundation: Cast-in-place walls; Ground and First Floors: wood stud with plywood sheating	a stand and a stand a s
Windows	All windows operable with aluminum frame and standard glazing	
Roof	Concrete Precast Double T	

BUILDING CHARACTERISTICS - Richmond Oval -

Building System	Specific Building Characteristics	9
Structure	Concrete columns support concrete suspended slabs and concrete buttresses all with steel reinforcement	
Floors	Floors are a concrete slab and slab band system, with hollow core concrete panels supporting a significant portion of the activities deck.	1
Exterior Walls	North and South sides: fixed curtain wall with no glazing and aluminum frame. On the third floor of the South side, polycarbonate cladding overlays the glass.	-
Interior Walls	Mainly steel stud walls with various amounts and types of gypsum board. Also concrete block walls with no envelope material and concrete cast-in-place walls.	-
Windows	Interior doors are either solid wood or hollow metal. Exterior doors are either hollow metal or sliding glass.	-
Roof	Concrete Precast Double TComposite beams composed of Glulam and structural steel support the main span of the roof, WoodWave engineered structural panels composed mainly of softwood lumber span between the composite beams and are filled with fibrous mineral wool insulation.	

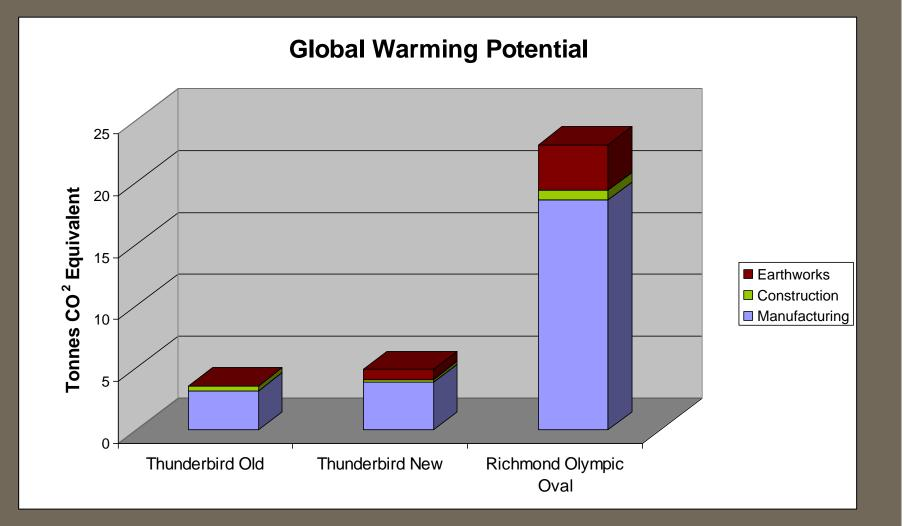
BUILDING CHARACTERISTICS - Bill of Materials -



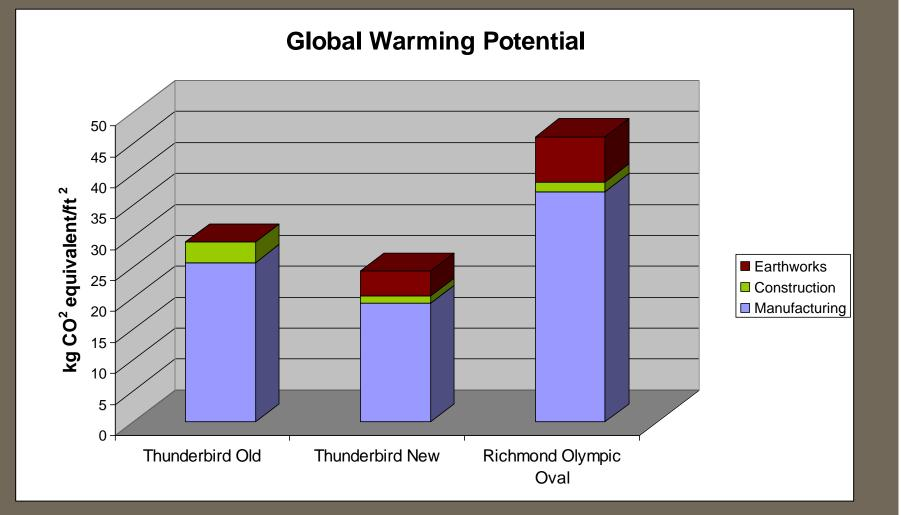
Study Results

Impact Categories

IMPACT ASSESSMENT - Global Warming Potential per Building -

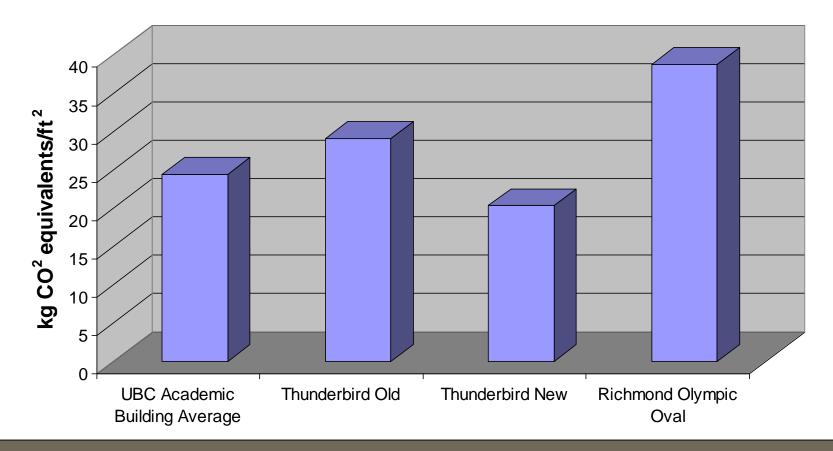


IMPACT ASSESSMENT - Global Warming Potential per Sq.Ft. -

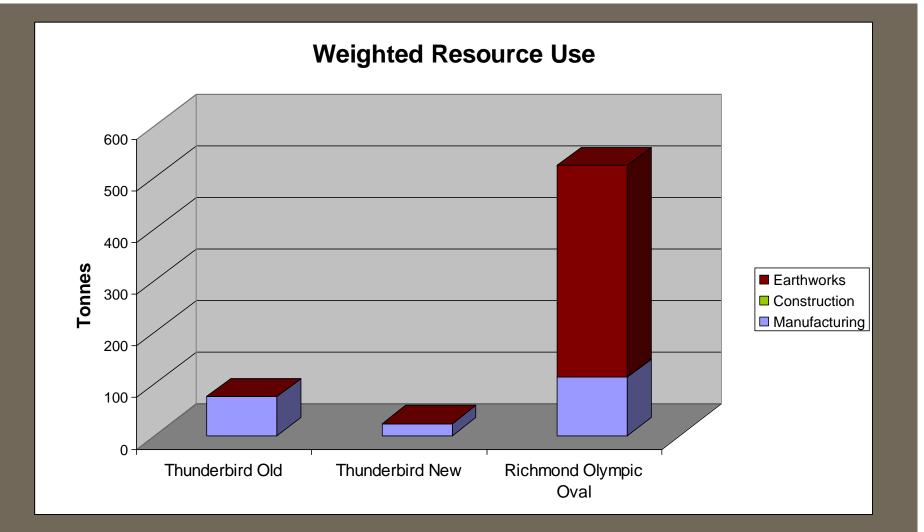


IMPACT ASSESSMENT - UBC Average Comparison -

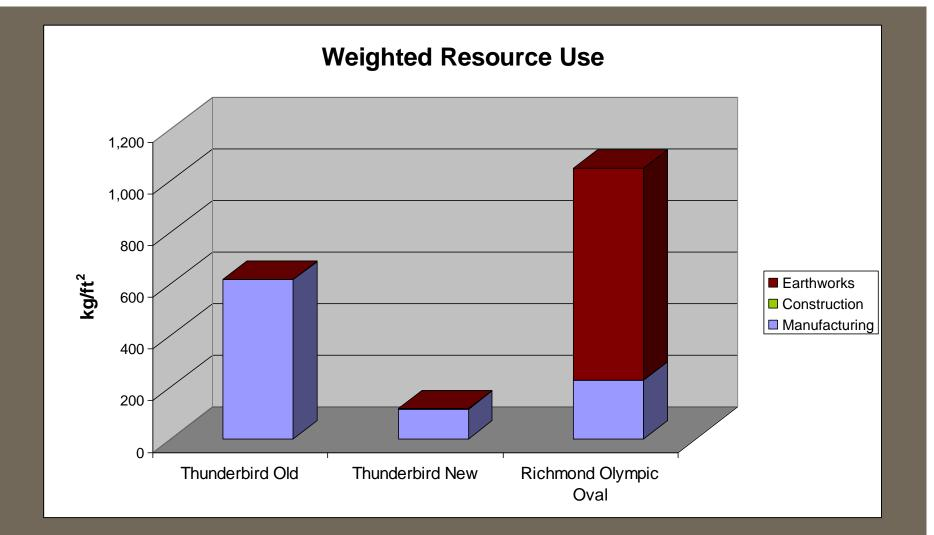
Global Warming Potential



IMPACT ASSESSMENT - Weighted Resource Use per Building -

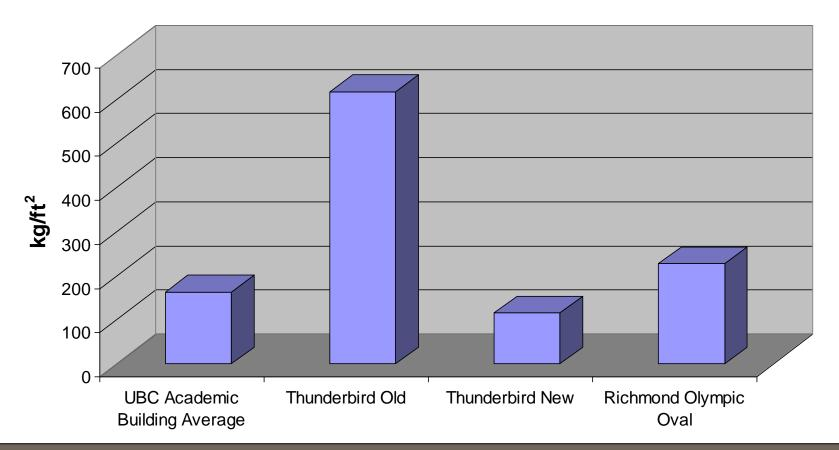


IMPACT ASSESSMENT - Weighted Resource Use per Sq.Ft. -

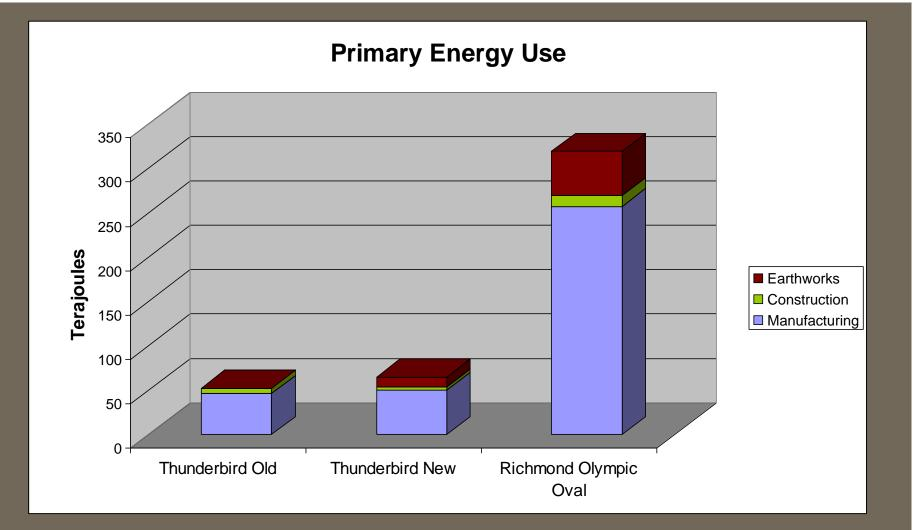


IMPACT ASSESSMENT - UBC Average Comparison -

Weighted Resource Use



IMPACT ASSESSMENT - Fossil Fuel Consumption per Building -



METHODOLOGY

• Where do we go from here??

- Normalization
 - Benchmark against average



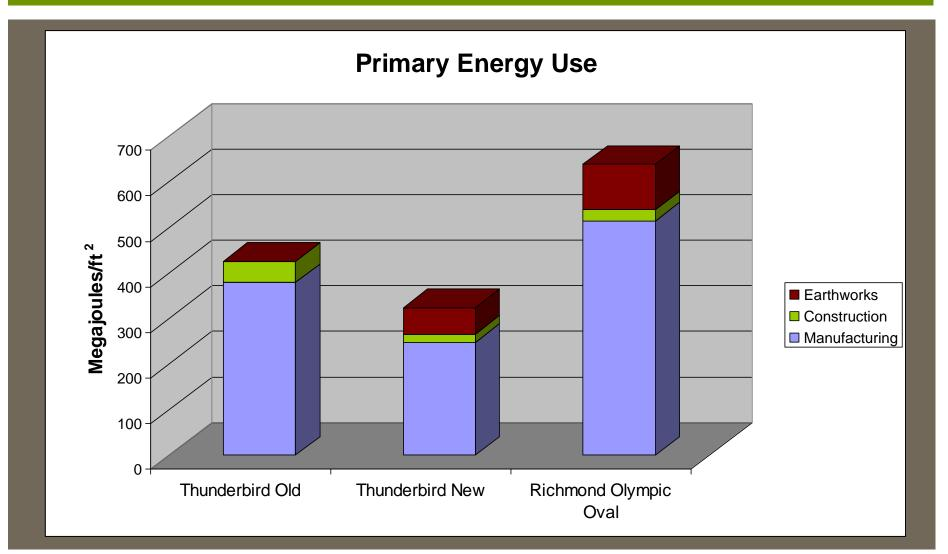
Fossil Fuel Consumption Thunderbird Arena (New)



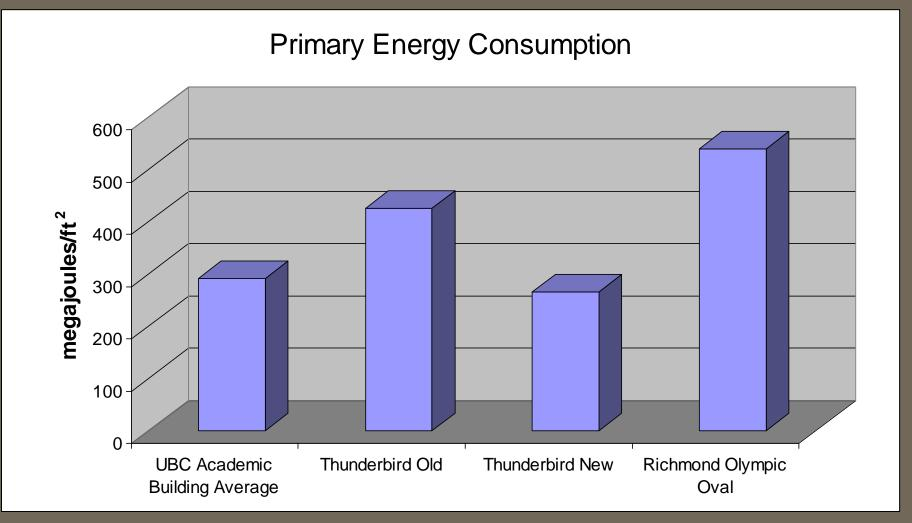
http://oee.nrcan.gc.ca/corporate/statistics/neud/dpa/tablestr s2/res_ca_1_e_4.cfm?attr=0

582 Houses Annual Energy Use

IMPACT ASSESSMENT - Fossil Fuel Consumption per Sq.Ft. -



IMPACT ASSESSMENT - UBC Average Comparison -

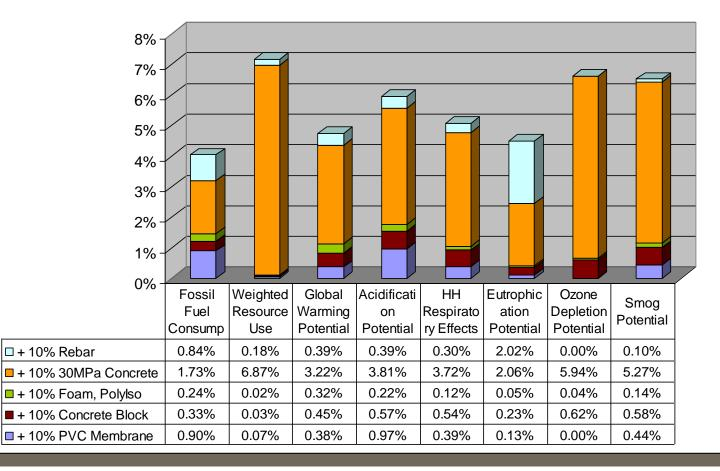


Study Results

Sensitivity Analysis

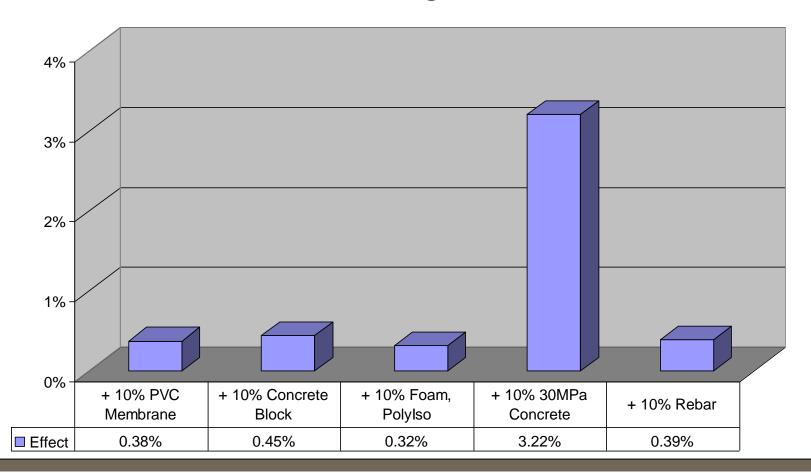
SENSITIVITY ANALYSIS

Sensitivity Analysis of the Thunderbird Arena (New)

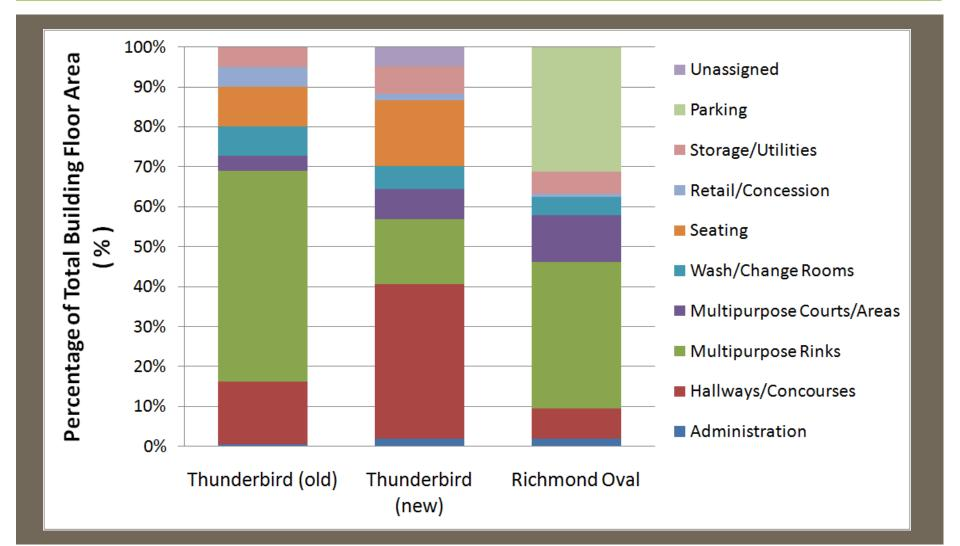


SENSITIVITY ANALYSIS

Global Warming Potential

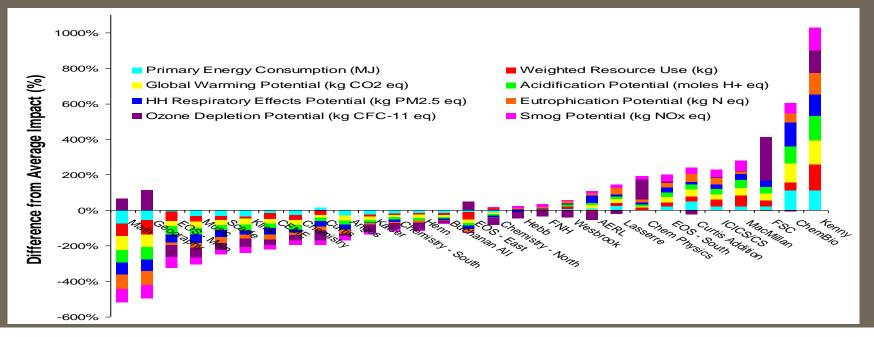


SENSITIVITY ANALYSIS - Functional Areas -



OUTCOMES

- First ever life cycle assessment of Olympic Venues
 - To be included in Olympic Games Impact (OGI) Study...
- Addition of Thunderbird to the UBC LCA Database
 - Richmond Oval the beginning of extension into GVRD



GLOBAL APPLICATIONS: LONDON 2012

How do we compare?






LONDON 2012

Entire Scope of Carbon Study

- Pre-games (venues, structures etc.)
- Games (spectators, operations...)
- Legacy (use after Olympics)

Identified 4 venue `biggest hitters`:

- Olympic Park Works = 48%
- Olympic Village = 23%
- Media Centre = 8%
- Stadium/Aquatics Centre = 7%



LONDON 2012



These buildings do not serve the same function, however...



RICHMOND OVAL

LONDON 2012 STADIUM

Seating: 8000 CO2eq: 23 kilo-tonnes Tonnes/seat: 2.875 Seating:80,000 CO2eq: 129 kilo-tonnes Tonnes/seat: 1.6125

Given that 55,000 seats in the London Stadium are temporary (and lighter structure), and the heavy earthworks required in Richmond.

Conclusions

LCA is a symptom of the change in the way we design products.




 Our reports are publicly available at the UBC SEEDS Library! http://www.sustain.ubc.ca/seeds-library

LCA data shows us the link between decisions,

products, processes and the environment.












"You can't manage what you can't measure"





"Call yourself green? Prove it."

RECOMMENDATIONS

- LCA is ideally applied during the design process
 - Cost Effective
 - Change the way we make building design decisions
- An LCA is only as good as the methods used and databases available
 - Still plenty of chances for uncertainty to accumulate
 - Improve the methodology
 - Improve the databases
- Provide the tools for specialists to contribute
- Create online tool to more easily share reports and results

GLOBAL APPLICATIONS

Globally, LCA is currently being integrated at all scales of sustainable development guidelines.

The most recent developments include:

- LEED for New Construction 2009: Innovation & Design Credit 1
- LEED 2012 Pilot
- ASHRAE 189.1
- International Green Construction Code (IgCC)
- ISO 21931-1: Sustainability in Building Construction



THANK YOU!



CIVL 498C 2008/09



CIVL 498C 2009/10

Kasian Architects, Cannon Design, City of Richmond

Dr. Paul McFarlane, Department of Civil Engineering, UBC SEEDS Program,

UBC Sustainability Office, UBC Records Department





THANK YOU!

- Introduction
 - What is LCA?
 - How can it help?
 - Goal and Scope
- Tools and methodology
 - Software
- Results
 - Environmental impact potential
 - Sensitivity analysis
 - Uncertainties
- Conclusion
 - London 2012
 - Recommendations
 - Where do we go from here?

QUESTIONS??

Where do you see LCA in the future? Suggestions?